



#### SAM DICE DISC UTILITY: NEW!

Features READ, BACKUP, RECOVER erased files/lost data, REPAIR directories, DISC CHECK, LOCK OUT bad sectors, SEARCH for string, RENAME files, FORMAT all or just one track. £12.95 on Disc.

**CD2 TAPE TO SAM DISC UTILITY: NEW!** Transfer MOST Spectrum tapes to disc. Gives great Spectrum compatibility. Transfer Fast Loaders, Pulsed, Countdown, Multi-Block, latest programs, EASY to use. £10.95 on Disc

**SP6 TAPE TO +3 DISC UTILITY: NEW!** Transfer tapes to +3 disc. Pulsing, Countdown and Multi-Block programs. FREE superb DISC CATALOGUER. Handles 128K programs. With SP6 Companion Vol 1. £14.95 on disc.

#### SP6 COMPANION VOL 2:

Gives FULL details on how to transfer more than 100 games. Needs SP6 (see above). £4.95

#### DMS +3 DISC MANAGEMENT SYSTEM:

NEW Version 1.1 now with printout, high capacity formats AND extended directories. Organise all your disc files. LARGE database; FAST search, EASY to use.  $\pounds 14.95$  on disc.

**D.I.C.E. PLUS THREE DISC UTILITY:** NEW Version 3.0 Now with high capacity format, data printout and disassembler.

LOCK-OUT faulty sectors; RECOVER erased files and much more. Very easy to use. "An excellent package", CRASH Oct'88.  $\pm 14.95$  on disc.

SPECTRUM MACHINE CODE COURSE:

FULL course from beginner to advanced level. Suitable for ALL Spectrums. FREE Disassembler and Editor/Assembler on cassette. £20.00.

**DB2 PLUS 3 DISC BACKUP UTILITY: NEW!** Backup +3 PROTECTED discs to another disc or to tape. Easy to use. Supplied on disc. £14.95.

PLUS 3 DIARY & FILING SYSTEM:

NEW version 1.1 with full printout. Superb filing system/diary for the Plus 3 with LARGE database, fast search/retrieve and Biorhythms.  $\pounds 12.95$  on disc. <u>STILL AVAILABLE:</u> SD5 Tape to M/D Utility; S05 Tape to Opus; MT1 M/D Toolkit; SC6 Tape Utility; SW1 Tape to Wafadrive; CT2 SAM Tape Backup Utility; SM1 Multiface Suite - please ring for FULL Details.

MONEY BACK GUARANTEE - BUY WITH CONFIDENCE. UPDATES : SEND & NEW PRICE + OLD DISC FOR LATEST VERSION.

Send Cheque/P.O. to:-

"KOBRAHSOFT" Dept F,

<u>Pieasant View, Hulme Lane, Hulme, Longton, Stoke-on-Trent, ST3 5BH.</u> Overseas:- Europe add fl p&p per item, Others please add f2) Send SAE (9"x5") for detailed catalogue - please mark envelope "ENQUIRY".

 $E(9^{*}x5^{*})$  for detailed catalogue - prease mark envelope inter-

For more information please phone 078 130 5244

Access, Visa Welcome - Please phone above number. (24 Hour, 7 Day Service for FAST Mail Order)

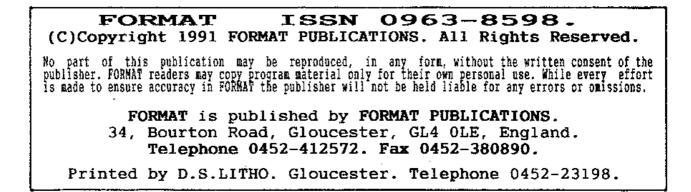
# CONTENTS

Vol.5 № 2.

October 1991.

38

News On 4 The Editor Spe Short Spot Machine Code W Nev's Help Pag SAM's Public SAM's Public Logo Maker Thought Spot Your Letters Small Ads FORMAT Readers	aks lithout Tears	3.  	.9 .13 .17 .21 .25 .31 .35 .37
THIS MONTHS ADVERTISERS:-	ARABOMAN PUBLISHING ALL FORMATS SHOW BETASOFT BETTERBYTES B.G.SERVICES BLUE ALPHA ELECTRONICS CHEZRON SOFTWARE KOBRAHSOFT LERM PBT ELECTRONICS S.D.SOFTWARE SOUTH WALES COMPUTER FAIR	23 36 36 2 30 5 20	Cover



STEVE'S SOFTWARE



#### NCE'S BLOW TO 8 BIT READERS

New Computer Express, Britain's only surviving weekly magazine for home computer users, has dropped а bombshell on 8 bit computer users.

In a move to infiltrate themselves deeper into the 16 bit field they have nearly doubled their cover price so they can include a 3.5" disc with each issue. The disc includes programs for ST, Amega and IBM PC computers but would make a very expensive blank disc for other computer users.

While the rather small Spectrum and SAM coverage they have been giving in recent issues it can't be long before they drop the Spectrum column altogether.

#### ARTIST II RETURNS

Friday the 13th of September was far from being an unlucky day for Spectrum users. That was the day that Format Publications announced that we are to relaunch of the ARTIST II graphics package for the Spectrum.

Long recognised as the best art produced package ever for the Spectrum, ARTIST II will soon be available on DISCiPLE/PLUS D 3" or 5" 80 track disc or DISCOVERY 3" disc. all versions priced at 19.95 (16.95 to INDUG members). Both the 48k and the 128k versions of the ARTIST II are included on the same disc along with a page-maker utility, sprite designer and several extras. A new, easy to SAMCO sold the new SAM package at two follow, A5 manual has been produced recent All Formats Shows at an extra for the package by graphics guru Carol Brooksbank.

For more details see next months issue of FORMAT.

#### NEW PRE-CHRISTMAS SHOW

computer show for nearly six years. To publishers of CRASH; ZAPP 64; The be held at the Afan Lido in Port Games Machine and Raze, had been a Talbot on Sunday 1st December the major presence on the computer scene SOUTH WALES COMPUTER FAIR is a joint for over seven years. local between several venture

companies and a local newspaper.

The venue is on the sea front at Port Talbot, not far from the M4 motorway with ample free parking beside the show or just round the corner. Entry on the day will cost adults £2.50 and under 14s £1.50 but FORMAT readers can obtain advance tickets by post and save 50p per person (see advert in this issue).

The show will be advertised on local television, in local papers and in national magazines. A 6' stand costs £50 plus VAT. For further details ring 0792 310865 between 2 and 4pm weekdays.

#### SAM GOES 512

surprise move SAMCO have а In announced that they are dropping the 256K SAM Coupé in the UK. In future will 512K version only the be available but this will be at the same price (£199.99) as the 256K was.

The 256K upgrade has been reduced in price to £29.95 (a £10 reduction) at the same time. Alan Miles told FORMAT that the move had been prompted by the falling prices of memory chips. He also pointed out that most UK customers had been buying the 512K machine anyway so this change would save SAMCO from the need to keep dual stock piles. The new SAM will also be its colour in the near changing future.

As a special first birthday offer special 'cash and carry' price of just £150.

#### NEWSFIELD CRASH

The shock news has been announced that Newsfield Publications has been South Wales is to get its first placed into liquidation. Newsfield,

Kidsons, Impey & Partners (061 236

7733) have been appointed as liquidators by Newsfields management and all staff have been made redundant. Kidsons are preparing a set of accounts to be laid before a creditors meeting but at the time of going to press no indication as to the date of the meeting nor how much Newsfields debts amount to has been given.

At one time CRASH had the largest circulation of any of the Spectrum magazines, but in resent years it had shrunk both in size of issue and in readership. However in the last few months the magazine had begun to drag itself out of the dumps and had been giving some good coverage on the SAM front as well.

Neither of the other two high street Sinclair magazines - Your Sinclair and Sinclair User - would comment on the death of CRASH. A few advertisers we were able to contact all said they were sad to see Newsfield close.

#### MICRONET CLOSING DOWN

Micronet, the home computer section of PRESTEL, is to close down at the end of October. British Telecom who run PRESTEL say that the closure is to allow resources to be concentrated on its business users.

Micronet has long suffered from a shortage of advertising to subsidize the system and BT have had to increase on-line charges in the past to keep the service running.

are to be subscribers Existing offered one months free access to the Compuserve system as an alternative. But as on-line charges are more expensive on Compuserve this will · on most users relying leave independent bulletin boards in the future. Still, as there seem to be so many of those around at the moment modem users will have plenty to do.

#### \_\_\_\_\_

News Credits: Brian Gaff, Ken Elston, David Barker.

<u>URGENT</u> we need your news. Anything you think other people should know about. Items printed earn contributor 3 month extra subscription (please claim when renewing).

### PBT ELECTRONICS

P.B.T. Electronics Ltd., Unit 17, Port Talbot Workshops, Addison Road, Port Talbot, West Glamorgan, SA12 6HZ. Tel No. 0639 885008

#### SAM COUPE 512K COMPUTERS

#### DOT MATRIX PRINTERS

Citizen	120D (Parallel)	£139.99
Citizen	124D	£195.50
	Swift 9 Colour	
Citizen	Swift 24 Colour	£299.50
Printer	Switch A/B	£23.99
	our Dump Software	
(FREE on re	equest with Swift 9/24 Color	ur printers)

#### CABLES & CONNECTORS

Parallel Printer (BBC/+D).....£7.99 Parallel Printer (+3 Type).....£7.99 Serial Printer Spectrum Type...£8.99 Spectrum Cassette Leads......£1.99 SAM Scart to Scart.....£9.99 SAM Dual Joystick Adaptor.....£7.99 BBC/+D Dual Drive Connector...£14.99

#### SPECIALS

3.5" DS/DD Discs, Box of 10....f6.49 Lockable 3.5" Disc Box - 40....f3.99 Lockable 3.5" Disc Box - 80....f5.99 3.5" 80Trk Disc Drives.....f99.99 Citizen 120D Printer Ribbons...f4.49 Star LC10 Ribbons - Black.....f5.99 Star LC10 Ribbons - Colour....f7.99 2000 Sheets A4 Tractor Feed...f19.99

All prices include VAT POSTAGE: Printers/Computers £5.00 All other products £1.00 Make Cheques/Postal Orders Payable to PBT Electronics. Allow 28 days for UK mainland delivery.

MGT DISC DRIVES AND PLUS D INTERFACES REPAIRED 3 MONTH GUARANTEE GIVEN ON REPAIRS Please phone before sending repairs.

# SOUTH WALES COMPUTER FAIR

# Sunday December 1st

# AT THE AFAN LIDO - PORT TALBOT

THIS WILL BE THE ONLY EVENT OF IT'S KIND IN WALES THIS YEAR. JUST IN TIME FOR CHRISTMAS TO GET THE BEST ADVICE AND CHOICE IN COMPUTER HARDWARE AND SOFTWARE.

# TWO COMPUTERS GIVEN AWAY ON THE DAY

## DOORS OPEN 10am TO 4pm.

Entry on the day - £2.50 adult £1.50 child under 14yrs. Special Offer. Order your tickets by post and save money. Advanced tickets £2.00 adult £1.00 child.

> (send cheque/P.O. to: Blue Alpha Electronics, Ynysforgan Farm, Morriston, Swansea, SA6 60L.

TRADE ENQUIRIES WELCOME TELEPHONE 0792 310865 between 2 & 4pm.



I made the mistake of going on holiday in September. I thought it would be a quiet time of the year so a week in Italy would be OK provided I got back in time to produce this issue of FORMAT. Little did I know that all hell was going to break loose while I was away. Just look at this months NEWS ON 4 and you will see what I mean.

By the time you read this the Summer Subscription Drive will be over, next month we will announce the result. In the meantime I can announce that as things have been so successful I want to keep the ball rolling. So it may be goodbye to the Summer Membership Drive but keep those new members coming as we start our new Winter Membership Drive, Jenny will be giving you full details next month but don't let that stop you sending in membership forms in the meantime.

I have had quite a lot of members ringing up over the last month complimenting us on the new look cover to FORMAT. I'm glad you like it, the colour will not always be red - we will ring the changes, but I am pleased with the new image and it seems most of you are as well.

There are several new sections due to start in FORMAT over the next few months. PERSONAL VIEWPOINT will allow people to air their personal views on the computer scene in a longer form than could be allowed in the letters page. If anyone has any views they would like to get across then give us a ring and we will tell you how to make a submission. Z80-SUBS is a new column aimed at Z80 machine code programmers, in a way a little like the highly successful SHORT SPOT but

totally devoted to machine code. Bill will be acting as Nicholls, who sub-editor on the new column, is looking for small Z80 routines to fill his pages. Send any items you have to hic at the normal FORMAT address, make sure you give a clear indications of what the routine does and how it works. I am also looking for someone to run a column concentrating on hints and tips for games players. Not just pokes, but cheat hacking and converting as well. Come on readers -there must be someone who thinks they can manage a column like that.

There are now so many All Formats computer shows going on that it is just impossible to go to all of them. Nev Young was kind enough to give up his free time (and I know he doesn't have much these days) to do the recent Leeds and Glasgow shows for me. I missed the Birmingham show because of holiday but hope to be at the Bristol show on the 6th October and at the London show (3rd Nov) and Birmingham (10th Nov). I also plan to do the new South Wales Computer Fair on the 1st Dec. That is about as far ahead as I can plan at the moment but I hope to see lots of you there.

One last thing. On Monday 23rd September the Royal Mail Parcel Force delivered a large plastic bag. Inside was the remains of a package addressed to us and post marked Eakring Road, Mansfield, 17th Sep. Only the brown paper packing reached us. If anyone out there knows anything about it could they give me a ring as I would really like to know what the post office have managed to loose this time.

Bob Brenchley. Editor.

### SAM MasterBASIC

It's here! The program that gives your Coupé a host of new and extended commands and functions for Sound, Graphics, Editing, File compression, Data-handling and Printing!

#### HIGHLIGHTS:

- INTERRUPT-DRIVEN SOUND SYSTEM. Allows complex tunes and sounds to be generated as a "background" task.
- INTERRUPT-DRIVEN PRINTING. Lets you do something else while your printer works. Compatible with parallel and serial printers, DUMP, Tasword, SAM Scratch, etc. Built-in serial printer driver.
- SHADED SCREEN DUMPS. All screen modes, wide range of sizes, any screen area.
- IMPROVED EDITOR. Last line recall, word movement of cursor, greater speed. JOIN or SPLIT program lines.
- SPLIT-MODE SCREENS! E.g. allows MODE 3 text and MODE 4 graphics simultaneously.
- COPY between SCREENS, whatever the MODE. Improved PUT and POKE. Flexible CSIZE for glant characters or 42 chars/line mode. Switchable alternate UDG set. Screen address function.
- HIDE PART OF THE PROGRAM. Safe from NEW, LIST, LOAD etc. Add your own resident commands and functions! New structured Basic commands: EXIT FOR, EXIT DO, EXIT PROC.
- TRACE PROGRAMS. Line and statement number display, with delay or single stepping.
- AUTOMATIC FILE COMPRESSION OPTION. Squashes screens, code and arrays as you SAVE. Automatic expansion with LOAD. Can give BIG savings on disk space and improve loading time.
- FASTER MERGE and DIR (drive). When used with MasterDOS, boosts RAMdisk speed and enhances INP\$, DIR\$, FSTAT, OPEN etc. When used with the SAMBus, supports precision timing with the clock.
- SEARCH AND/OR REPLACE. List, change, edit variable names, strings, procedure names, keywords etc. Fast and flexible.
- LIGHTNING-FAST ARRAY SORT. 200 strings SORT in under half a second! SORT any part of an array on any substring. Case sensitive or insensitive options.
- LIGHTNING-FAST ARRAY SEARCH. Search 1000 strings in a third of a second.
- JOIN arrays or strings. DELETE parts of arrays or strings, EDIT existing variables, FORMAT numbers with USING\$, CASE CONVERSION, SEARCH memory and MANY MORE FEATURES!

The program requires ROM 20 or later, and SAMDOS or MasterDOS. It combines with DOS to give a convenient BOOTable file. The new features are fully explained in a 50-page manual, and the disk includes example programs.

MasterBASIC costs just £15.99 Inclusive of postage and packing. (£16.50 in Europe, £17.00 elsewhere.)

Make cheques and postal orders payable to: BETASOFT, 24 WYCHE AVENUE, KINGS HEATH, BIRMINGHAM, B14 6LQ

Still available: The Renowned BETA BASIC 3.0/4.0 for 48K/128K+/+2 Spectrums adds well over 100 new commands and functions to Spectrum Basic. Versions available for Disciple/Plus D, Opus Discovery, or Microdrive. Price: £15.95. Also BetaDos for the Plus D. Price: £9.95.

I am told that as one gets older, time passes quicker. I guess I've aged a century in the last twelve months -"Short Spot" time again, and it only seems like a few minutes since I did the last. Indeed, I'm a bit late, finishing this, but I had to take some time off to go to the All Formats Fair up in Birmingham. And what a cracker it was. I got a load of front cover Atari magazine 3.5" discs, once duplicated, never used, for 20 pence each. Now there's economy! And a pile of 3" discs for my ageing Spectrum+3; returns with games on; twenty-five for a tenner. Most of them work, too, provided you can get them formatted. "Easy", I hear you cry. "Stuff the disc in and enter" FORMAT "a:". Trouble is, you've put in an Amstrad CPC disc. "Error 6; Unrecognised Format" wails the Speccy. "Format "a:", you brute". "Unrecognised Format" retorts the +3. And so on ... You can win this battle of wills if you take one of your best, formatted discs and put it in. "FORMAT "a:", you tell it. "Disc is already formatted. A to abandon, other key to continue". Remove your precious disc and insert the recalcitrant one. Hey Presto! Yes, I know I've mentioned this before. But with +3's at £75.00 a go, and loads of these returned discs around, you might

<u>en ki</u>

Next, an apology. P. J. Williamson writes that he sent me a cassette, and has heard nothing. He's quite right. I tried several times to load the cassette, it failed, and I put it on one side. Now I can't find it for love nor money. I've put it somewhere safe. Please, I grovel, and will you send me your address; I'll send you a couple of discs so that we can start again. (Sod's law - when once it goes wrong, it goes very wrong).

be tempted...

Next, a little program for SAM.

#### By:- John Wase.

Peter Morgalla, who has written before from Hemel Hempstead, Herts, mentions that he has been playing with the various font programs now available. Unfortunately, most of these fonts are saved code comprising several as consecutive blocks of bytes coding for several different fonts. Unless you know what you are doing, it can be a tortuous job to load an individual set. So here's a program to do it for you. The routine loads in the code block (which may contain several separate fonts) and then resaves the selected font at address 20880. Load this in as part of a SAMprogram, anđ new characters appear as if by magic. The font can be saved at any selected address by altering the variable "start", and it can also be used by Spectrum programs running under SAM emulation. Many emulators are loaded in SAM at 65536. The character set in the Spectrum is written in ROM, so if you're using a Spectrum, tough: all you can do is load your new set into RAM and alter the pointer CHARS to point to the appropriate area of RAM. Once in SAM's RAM, however, you can load the character set in direct, without the bother of manipulating the CHARS system variable. The Spectrum character set starts at Spectrum address 15616, so in SAM emulation, it is a simple matter to load a new font at this address, remembering the 65536 offset. LOAD <name> CODE (65536+ 15616); that's all there is to it.

- 10 REM FONT LOADER
- 20 30 REM BY PETER R MORGALLA
- 40
- 50 CLEAR 32767: LET loadaddr=32768, leng=768, start=20880
- 60 CLS : PRINT AT 10,7;"INSERT DISC TO LOAD": AT 12,11;"PRESS A KEY ": PAUSE 0
- 70 DIR 1
- 80 INPUT "NAME OF CODE BLOCK TO LOA

D" 'A\$

- 90 LOAD AS CODE loadaddr
- 100 INPUT "FONT NUMBER WITHIN BLOCK" 'A
- 110 LET font=loadaddr+(A\*leng-leng)
- 120 LET B\$=MEM\$(font TO font+leng)
- 130 POKE start, B\$
- 140 INPUT "ENTER NAME TO SAVE SELECT ED FONT"CS
- 150 CLS : PRINT AT 10,7;"INSERT DISK TO SAVE"; AT 12,11;"PRESS A KEY ": PAUSE 0
- 160 SAVE C\$ CODE start, leng
- 9998 STOP
- 9999 DEF PROC SA: POP : SAVE "FONTLOA D" LINE 10

Peter has used the routine but which learns from its mistakes, successfully with the Format Font learns the game and eventually becomes Library, the font blocks on Lettahead unbeatable. Removing the REM from line and Steve's Software SC\_Filer. Many 290 lets you check the progress of the thanks, Peter.

Versions of Bigletters still continue to arrive. Clive White of Frome, Somerset has sent one (again for the SAM). Unfortunately, it's a huge spaghetti program/demo. I sat for half an hour, watching it write things in fancy letters all over the screen. So I've asked him to send in a short snappy file for "Short spot", and the big one full of fonts, with a font designer, a fully blown demo and all sorts of other bits and pieces we'll try and include on a disc which I'm compiling called "Best of "Short Spot"". There, that's let the cat our of the bag, hasn't it... What do readers think about the idea?

Back to the Spectrum. Bjorn Nyberg of Lennoxtown, Glasgow, writes with a quickie. The "SnapRename" program in the August issue of "Format" can be improved to take care of multiple snapshots (for instance if you've snapshotted a compilation) by adding REM to lines 120 and 130 (or deleting them) and adding the following lines:-

150 PRINT #0;"Do you want to rename a nother Snapshot?": GOSUB 9000 160 IF k\$="n" THEN STOP 170 GOTO 15

It's also a good idea to rename the program itself "RenameSnap" as this

prevents problems when you are trying to erase one or more programs using wild cards.

Although Bjorn, like me, loves utilities, he also, for once, has included a different sort of program. The idea originally came from an old issue of "Sinclair User" (April '84). Bjorn typed in a program on ÅΙ (Artificial Intelligence) by J. McAllister, but found it limited in scope, and it didn't work very well. So Bjorn, being Bjorn rewrote it. You play a simple game against the computer, which starts by being totally ignorant and acting randomly, but which learns from its mistakes, learns the game and eventually becomes unbeatable. Removing the REM from line game (and the computer). Here it is:

- 50 CLS : PRINT "This is an AI simula tion of the simplest kind."''"YOU play against the computer. Ther e are 21 markers on the table . A player may choose to take 1 , 2 or 3 at each turn."
- 55 PRINT '"The player who takes the last marker LOSES."
- 60 PRINT '"YOU always start. The com puter should thus theoretically alwayswin by taking 4 less the nu mber you just took."
- 61 PRINT #0; "Press SPACE": PAUSE 0
- 65 CLS : PRINT '"Example: 1st player takes 2; 2ndtakes 2. 1st takes 3 , 2nd takes 1 and so on. This giv es 5 roundsof 4, leaving 1st play er with the last marker to take
- 70 PRINT '"The computer is totally w ithout experience as a player. It will, however, learn from its mis takesif it makes the wrong move i n a round - and loses."
- 71 PRINT #0; "Press SPACE": PAUSE 0
- 72 CLS : PRINT '"It will then recall the first wrong move it made a nd adjust its strategy accordin gly, but only if it LOSES the g ame in progress."
- 75 PRINT '"It will not commit the er ror of taking too few or too many markers if there are four o
  - r less left, though YOU should
     watch that YOU don't!"

- 80 PRINT '"If the computer wins a ga me, it has learned nothing from a mistakes it might have made ny in that game."''"To lose a game is the only way for the compute r to learn the lesson!" 82 PRINT #0; "Press SPACE": PAUSE 0 83 CLS : PRINT '"When the computer h as learned enough, it becomes u nbeatable." 85 PRINT '"Try!" 90 PRINT '''' (Based upon an article J McAllister in Sinclair by User April 1984)" 95 PRINT #0; "Press SPACE to start":
- PAUSE 0
- 100 LET intlx=0: LET intly=0: GOSUB 9 00
- 110 CLS : LET rest=21: FOR n=1 TO 6
- 120 INPUT "Input your number: ";a: IF a>3 OR a<1 THEN GOTO 120
- 130 LET rest=rest-a
- 140 PRINT '"Your number is ";a;TAB 21
   ;"Rest: ";rest
- 150 IF rest<1 THEN LET rest=0: GOTO 2 30
- 160 IF rest=1 OR rest=0 THEN PAUSE 1: PRINT '"YOU WIN!": PRINT '"Press a key to continue": PAUSE 0: GOT O 300
- 170 LET b=INT (RND\*3+1)
- 180 IF intlx AND a+b>4 THEN LET b=4-a
- 190 IF intly AND a+b<4 THEN LET b=4-a
- 200 IF rest<=b THEN LET b=rest-1
- 210 LET rest=rest-b
- 220 PRINT "Computer input: ";b;TAB 21
  ;"Rest: ";rest
- 230 IF rest=1 OR rest=0 THEN PRINT '" COMPUTER WINS!": PRINT '"Press a key to continue": PAUSE 0: GOTO 4 00
- 250 IF a+b>4 AND fault=0 THEN LET cor rx=1: LET fault=1
- 260 IF a+b<4 AND fault=0 THEN LET cor ry=1: LET fault=1
- 290 REM PRINT "corrx=";corrx;";corry =";corry;";intlx=";intlx;";intly= ";intly
- 299 NEXT n
- 300 IF corrx=1 THEN LET intlx=1
- 310 IF corry=1 THEN LET intly=1
- 400 GOSUB 900: GOSUB 1000
- 410 IF k\$="y" OR k\$="Y" THEN GOTO 110
- 420 GOTO 9999
- 900 LET corrx=0: LET corry=0: LET fau lt=0: RETURN
- 1000 CLS : PRINT "ANOTHER TRY? Y/N": P graph paper. Here it is: AUSE 0

- 1010 LET k\$=INKEY\$
- 1020 IF k\$="y" OR k\$="Y" OR k\$="n" OR k\$="N" THEN RETURN 1030 GOTO 1000

Back to SAM, now. Simon Brooks of Shoreham-by-Sea, West Sussex, sends us this nice little scrolly program. You put in a message and it scrolls it across the screen. Lots of possibilities here, particularly with MasterDOS: for instance the larger characters CSIZE, from but to accommodate these, you'll have to alter the 31 in line 70 and the variables in line 90.

1 REM \*\*\*\*\*SIMON BROOKS 1991 \*\*\*\*\* 2 REM \*\*\*\*\* SCROLLING PROGRAM \*\*\*\* 10 MODE 4: CLEAR : CLS # 20 LET w=PEEK SVAR 54 30 INPUT #2\*\*\*\*ESCASE 54

- 30 INPUT #2;"MESSAGE="; LINE mess\$: LET mess\$=mess\$+" ": REM space between message 40 INPUT #2;"Line Number=";h 50 CLS 60 FOR L=1 TO LEN mess\$ 70 PRINT AT h,31;mess\$(1) 80 FOR S=1 TO 8: REM letter space 90 SCROLL 1,1,0,173-w\*h,257,w 100 NEXT S: NEXT L
- 110 GOTO 60

PRINT USING refuses to lie down and die. Roy Burford writes again to point out that the program he sent was 98% Geoffrey Smith's (Fleet, Hants), with the transcription error in line 160 corrected. Sorry, Roy.

Now a beauty on the DISCiPLE/Plus D for printing graph paper. Malcolm Perry of Kidderminster has sent it in. It's set up for a Star LC10 and he recommends an older ribbon in the printer. The results he enclosed are superb: I can't check it, I'm still waiting for my Plus D printer port repair. Don't forget, it will need modifying for different types of printers and particularly for 24 pin types. He's got it set up to print eight little faint squares per big square, so that you can use it to design characters or screens, but you can use it for any sort of linear

- 1 REM GRAPH PAPER PRINTER 2 REM BY MALCOLM PERRY
- 9 REM this program will alter syste m and printer. Reset after use
- 10 PAPER 6: INK 1: BORDER 4: GOSUB 9 00: LET 1=8: LET w=8: LET sx=10: LET sy=10
- 15 GOSUB 1020: PAUSE 0: LET a=CODE I NKEYS: IF a=13 THEN GOTO 40
- 20 LET ds=10: LET CS="SUBDIVISIONS": LET BS="X": GOSUB 870: INPUT AS: GOSUB 810
- 21 LET BS="Y": GOSUB 870: INPUT AS: GOSUB 820
- 22 LET ds=8: LET BS="X": LET CS="GRI DS": GOSUB 870: INPUT AS: GOSUB 8 30
- 23 LET B\$="Y": GOSUB 870: INPUT AS: GOSUB 840: GOSUB 850
- 40 CLS : FLASH 1: PRINT AT 10,7;"PRI NTER NOT ON 1": POKE @6,1: LPRINT CHR\$ (27);"1": POKE @6,0: FLASH 0: GOSUB 800
- 50 POKE @42,27: POKE @43,42: POKE @4 4,6
- 60 POKE @5,100: POKE @7,6: POKE @9,0 70 LPRINT ''''
- 110 FOR.y=1 TO w\*sx: LPRINT "B";: NEX T y: LPRINT : REM graphic B
- 160 FOR v=1 TO 1: FOR z=1 TO sy-1: FO R y=1 TO w
- 200 LPRINT "D";: REM graphic D
- 240 FOR x=1 TO sx-1: LPRINT "C";: NEX T x: NEXT y: REM graphic C
- 300 LPRINT "A": NEXT z: REM graphic A 360 FOR y=1 TO w: LPRINT "F";: REM qr aphic F
- 400 FOR x=1 TO sx-1: LPRINT "E";: NEX T x: NEXT y: REM graphic E
- 460 LPRINT "A": NEXT v: REM graphic A
- 500 CLS : PRINT AT 10,10; "ALL DONE": " STOP
- INTING"''' PLEASE WAIT": RETURN
- 810 IF CODE AS=0 THEN GOTO 819
- 812 LET gt=810: GOTO 850
- SX=88
- 814 IF SX<1 THEN LET SX=1
- 819 RETURN
- 819 RETURN 820 IF CODE A\$=0 THEN GOTO 829
- 822 LET gt=820: GOTO 850
- y=1
- 829 RETURN
- 830 IF CODE AS=0 THEN GOTO 839
- 832 LET gt=830: GOTO 850

833 LET W=VAL AS: IF W<1 THEN LET W=1 834 IF sx\*w>88 THEN CLS : PRINT ";W;" IS" '' '' TOO WIDE FOR PAPER"'''' R EDUCE VALUE BY ";(INT (((SX\*W-88 )+.9)/SX)): INPUT AS: GOTO 830 839 RETURN 840 IF CODE AS=0 THEN GOTO 849 842 LET gt=840: GOTO 850 843 LET L=VAL AS: IF L<1 THEN LET L=1 849 RETURN 850 IF CODE A\$<49 OR CODE A\$>57 THEN INPUT "INVALID: TRY AGAIN ";AS: G OTO gt 852 GOTO gt+3 870 CLS : PRINT '''"No. OF ";CS;" '"; BS;" AXIS?"''''''''''' WILL SET T 0 ";ds: RETURN 900 CLS : PRINT AT 0,3; "PRINT GRAPH P APER"'' "ALTER THE DEFAULT SETTING S?"''"'ENTER' = NO / 'ANY KEY' = YES"''"DEFAULT=8\*8 GRID "''"SUBDI VISIONS=10": RETURN 1020 RESTORE : FOR a=1 TO 48: READ b: POKE 65367+a,b: NEXT a: RETURN 1050 STOP 1100 DATA 192,192,192,192,192,192,192, 192 1110 DATA 0,0,0,0,0,0,255,255 1120 DATA 128,128,128,128,128,128,128, 255 1130 DATA 192,192,192,192,192,192,192, 255 1140 DATA 128, 128, 128, 128, 128, 128, 255, 255 1150 DATA 192,192,192,192,192,192,255, 255 8000 INPUT AS: PRINT CODE AS: GOTO 800 0 9999 SAVE dl"GRAPH" LINE 1

I've not got any more room this 800 CLS : PRINT ''''' NOW PR month. Daniel Cannon's sent me a smashing little program for copying SAM MasterDOS sub-sub-sub directories without having to sort manually through all the directories. It wasn't 813 LET SX=VAL AS: IF SX>88 THEN LET on a disc, though, and it would have helped if it had been. Robert Brady's sent me a disc full of SAM stuff.

Please keep the stuff coming, especialy a few more <u>small</u> items 823 LET Sy=VAL AS: IF Sy<1 THEN LET S please, and thanks for all your help.

> Send contributions to: John Wase, Green Leys Cottage, Bishampton, Pershore, Worcs, WR10 2LX.



#### Part 3.

Let us see how the routine we wrote last month works as a program.

First we load the stream number we want to use into A, and call the ROM routine which opens a channel to the stream held in A. There are numerous streams, but the three which interest us are 1,2 and 3. I explained what they are last month, and that the routine as written will print to the main screen. LD A,3 would make it a printing routine.

Next, we load HL with the address of the first message byte. At the label PR\_LOOP, the byte at the address in HL is loaded into A and CP used to see whether it is 255 - the byte we use as a message end marker. If it is 255, CP will set the zero flag. RET Z tests the zero flag, and exits to BASIC if it is set because that means the printing is finished. If not, it carries on to the next instruction. RET does not have to be the last byte of the listing - it can be in a loop like this - but it must be there somewhere.

We need to keep the address in HL in order to find the next message byte, so we PUSH HL before RST 16, in case HL gets corrupted. RST 16 calls the ROM routine which sends the character for the code byte in A to the chosen stream, and the first character is printed.

After the return from RST 16 we POP HL to retrieve the address of the character just printed, INC HL to go to the next one, and jump back to PR\_LOOP for another byte. The routine goes round and round this loop until it picks up the byte after the message, 255.

The message can be anything, so if you are using an assembler put your

#### By:- Carol Brooksbank.

own message after DEFM. It can be any length, because the program is not restricted to a particular number of loops. As long as the last byte is 255 it will stop when it finds it. The ASCII printable character codes run from 32-127, so 255 cannot be mistaken for a letter.

I have included a code poker below, in case any of you are still trying to work without an assembler. Line 150 is different for Sam and Spectrum, so make sure you enter the right version.

10 REM Spectrum program 20 CLEAR 49999: LET firstbyte=50000,1 astbyte=50035 30 LET q=130 40 FOR N=firstbyte TO lastbyte STEP 6 50 LET check=0 60 FOR B=9 TO 5 70 READ A 80 POKE (n+b), A 90 LET check=check+a 100 NEXT B 110 READ A 120 IF check <>A THEN PRINT "ERROR IN LINE ";Q: STOP 130 LET Q=Q+10 140 NEXT N 150 DATA 62,2,205,1,22,33,325 160 DATA 98, 195, 126, 254, 255, 200, 1128 170 DATA 229,215,225,35,24,246,974 180 DATA 84,104,105,115,32,105,545 190 DATA 115,32,97,32,109,101,486 200 DATA 115,115,97,103,101,255,786 210 SAVE "printext" CODE 50000,36

The listing above is for the Spectrum. Sam users substitute:-

150 DATA 62,2,205,18,1,33,321

The program sends the message to the screen when you load the code to 50000 and call it by:- LET A=USR 50000

Now POKE 50001,3 and call it again,

and the message will go to the strings, can form the basis of a very printer. If your printer has a buffer which is not printed out till it is full, you may need to enter LPRINT after calling the routine, to get it on the paper. Normally, in a printing routine, we would change DEFB 255 to DEFB 13,255. 13 (the Epson printer code for newline) always empties the printer buffer.

POKE 50001,1 will print to the bottom of the screen, but you need to use:- .,

LET A=USR 50000: PAUSE 0

or the 0.0K message will rub out your text before you have time to see it.

These POKEs are, of course, changing the number loaded into A which selects the stream to be used. You can see from the listings that this number is the second in the program. The first byte, at 50000, is 62, the object code for Load A with a number.

This is a useful routine which you will probably use frequently, as a enter the text for one line of a file. subroutine in your own programs. Sam and Spectrum versions are slightly different because their addresses for the different.

Now we start writing a string sorting routine. It is quite long, so it will take a month or two to complete. You will only meet a couple of new instructions, but I want you to need to use "\*" or "\" in your file, look at the program structure and try to understand as you type it in how the commands fit together to make a working program.

The routine sorts a file of strings provided three of any length, conditions are met: the strings must be poked into memory starting at 28156; each string must be terminated by CHR\$ 129; the whole file must be terminated by CHR\$ 255.

over 35K of memory available for them, so this routine, together with one I a sorted file. Type the blocks of shall give you later for printing the instructions in bold type into your

simple filing program. I used this program for years to produce and print an index for my record collection an.

First, here is the BASIC for poking your file into memory.

- 10 CLEAR 26615
- 20 LET N=28156
- 30 INPUT "TEXT";A\$
- 40 IF AS="\" THEN POKE N,255: PRINT N :GOTO 130
- 50 IF AS="\*" THEN POKE N, 13:LET N=N+1 :POKE N,13:LET N=N+1:POKE N,129:LE T N=N+1:GOTO 30
- 60 FOR B=1 TO LEN AS
- 70 POKE N, CODE A\$(B)
- 80 LET N=N+1
- 90 NEXT B
- 100 POKE N, 13
- 110 LET N=N+1
- 120 GOTO 30
- 130 SAVE d1 "FILE" CODE 28156, N-28155

(Sam users omit d1 from line 130)

RUN this, and at each "TEXT" INPUT, record. At the end of each record, including the final one, enter "\*" by itself in response to the next prompt. channel-to-stream routine are After the final entry, enter "\". The end of file marker, 255, will be poked into the next address, and its address string will be printed on screen. Make a note of it, because to add to the file later, you must change the value of N in line 20 to that address. If you choose some other signs and alter the BASIC.

> All the text entered between "\*"s will be treated as one string when the strings are sorted into ASCII order. So you must start with PAIGE, Elaine not ELAINE PAIGE - if you want the entries in surname order.

Now for the machine code. It sorts very quickly because it does not move the strings. It is called a tag sort. The routine can handle a file of up It makes a list of the start addresses to 629 strings of any length. You have of the file entries, in the order in which they need to be printed to give

The code, with its printing routine, will reside between 26616 and the start of the file, so ORG 26616.

	ORG 26616
LSF	DEFW
CS	DEFW
NS	DEFW
FWS	DEFW
WORKSP	DEFS 1260
EOF	EQU 255
EOS	EQU 129
FILE	EQU 28156

I said that addresses and values can be stored in the registers and on the stack, but if you have some values which are constantly being updated as the program proceeds, it is better to keep them in the program itself as program variables. So we begin with storage space for four addresses. The DEFW instructs the pseudo-opcode assembler to set aside two bytes for each address.

the assembler to reserve 1260 bytes for the workspace in which the list of address of the string's end marker. It addresses will be built up. Each address needs 2 bytes, so the program can list 630 addresses. One must be the address of the end of file marker, so there can be 629 records in the file.

Then come three labels allocated values by EQU. These enable us to use the label instead of the number in the listing when we need to refer to one of them. We could write the number out each time, but this makes the listing easier to follow. Whenever the assembler meets one of the labels, it will interpret it as the number assigned to it.

How does the program work? It begins by clearing the workspace so that there is no danger of any leftover from a previous sort addresses corrupting this one. Then it makes a series of passes through the file. At the start of each pass, the address of A machine code routine does not have

assembler in the order they appear in called the Lowest So Far, and the the articles. second unlisted string the Current String. Next String is always the one immediately after CS. During the pass, each. CS is checked against LSF. If CS is lower than LSF it becomes LSF, if not we move on and the NS becomes CS. If that is already listed we move on again, if not it is checked against LSF. When each new CS is fetched, the one following it becomes NS. When the EOF marker is reached, LSF is the lowest 'unlisted one found in the file so its address is put in the first When the program free workspace. cannot find an unlisted string to use as LSF for the start of a pass, the whole file has been sorted, so the address of EOF is stored in the workspace and the program returns to BASIC.

> NEXTSTR LD A, (HL) CP EOS RET Z INC HL JR NEXTSTR

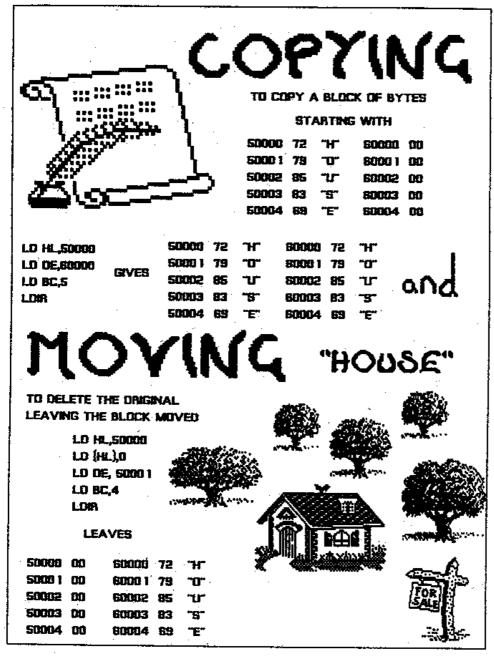
NEXTSTR is a short subroutine called Next, the pseudo-opcode DEFS, tells with the start address of a string in HL. It returns with HL holding the keeps doing INC HL and checking (HL) until it finds EOS. Every subroutine, like every machine code program, must have a RET to terminate it - in this case it is RET Z, which you met last month. When a subroutine meets a RET instruction, it will return to the instruction after the one which called the subroutine. Only the main program's final RET goes back to BASIC.

START	LD BC,1259
- ·	LD HL, WORKSP
	LD (HL),0
	LD DE, WORKSP+1
	LDIR

START is the beginning of the main routine, the address from which the machine code will be called, by:-

#### LET A=USR 27891

the first string not already listed is to be called from the first byte. We



#### Fig.1

have over 1000 bytes between beginning of the code block and START - the variables, the workspace, and the second, and so on through the the subroutine.

The first operation clears the workspace, and we meet the first new instruction - LDIR LoaD, Increment and Repeat - which copies the contents of one block of memory to another. You put the address of the start of the block to be copied in HL, the start address of the place to which you want to copy it in DE (DEstination) and the month. Remember to save your source number of bytes to be copied in BC (Byte Counter). LDIR copies the byte

the address in the block. LDIR will copy the 0 we poked into the first one into block because DE is always one byte ahead of HL. BC starts off with one byte less than the size of the block, because LD (HL),0 poked one byte. Fig. 1 shows how LDIR is used to copy bytes. If you want to move, not copy them, you use LDIR again as we have here to clear the original block.

> That is all we have time for this code because we have a lot more to add!

at the address held in HL to the address held in DE, then does INC HL. INC DE and DEC BC. The process is repeated untíl BC is 0. The instruction LDDR LoaD Decrement and Repeat does the same thing backwards - you load HL and DE with the last addresses in the blocks involved. After the byte has been copied from (HL) to (DE), LDDR does DEC HL. DEC DE and DEC BC. We use LDIR here because we know the start addresses.

LDIR is used in a cunning way here, to poke the same byte -0 in this case into a block of addresses. HL holds the start of the block. and LD (HL),0 pokes the first byte. DE holds the second

## NEV'S HELP

# HELP PAGE

Every now and then I get a letter that at first reading I cannot help but think what an obvious question. What kind of a lame brain must this guy be to ask somthing like that. Then a few days later I re-read the letter and manage to remember how I found that point difficult many years ago when I first started programming, so my appologies for even considering the term 'lame brain', after all you are reading FORMAT so you must be wise and sensible people.

The following is just such a question. "The manual has rather inadequate coverage of the 'IF' command as I have noticed undocumented uses by yourself and others. The manual discusses the syntax:-

IF a (condition) b THEN (action)

and cases where the THEN may be omitted, and also the command:

IF ..... THEN .... ELSE

all of which make sense. However, expressions such as:

IF variable (condition) x THEN :

- THEN what?

IF Variable :

- Variable is what? Do what?

seem to be meaningless. Some explanation is called for if only for beginners such as myself." So for Derek and anybody else that has had problems with the IF command and all of its variants - here goes...

On the spectrum the only type of IF available is:

IF <expression> THEN command(s)

#### By:- Nev Young.

When this point is reached in the program the computer first has to evaluate (work out) the <expression>. This has to be a BOOLEAN expression. Don't run away, BOOLEAN is a type of binary arithmetic named after the person who first used it, (Mr Boole). As you should know in binary there are only two numbers 0 and 1. In BOOLEAN arithmetic there are only two "states" TRUE and FALSE.

So the <expression has to be either TRUE or FALSE, anything else is nonsense. It should be easy to see then that IF the <expression> is TRUE THEN do the command or commands that follow. If the <expression> is FALSE THEN don't. On the Spectrum everything after the THEN is ignored upto the next command that starts with a new line number. For example:

- 10 IF 1 > 2 THEN PRINT "All arithmet ic is nonsense" : BEEP 2,2 : STOP
- 20 IF 2 > 1 THEN PRINT "All arithmet ic makes sense" : BEEP 1,1 : STOP

As the expression "1 is greater than 2" is FALSE the commands after THEN in line 10 will not be executed and as the expression "2 is greater than 1" is TRUE then all the commands after the THEN in line 20 will be executed.

The SAM Coupé has the same format, and a few more, but the main thing to note is that everything that follows the THEN is either executed or ignored. (For any body thinking about using other computer languages then take note that this is not true for all languages).

Now for some brain work. Computers, as you all know, are realy very stupid. They do not know truth or falsehood. Computers can not even recognises the letters of the alphabet. Many of you will already The colons have disappeared know that all letters are stored as instead the listing has been given numeric codes (ASCII codes) where some structure. Now type LIST FORMAT 0 every letter or symbol is given a unique number. eg "A" is represented by the number 65. In the same way TRUE and FALSE are also given numeric values. On both the Sam and the Spectrum FALSE is represented by the number 0 (zero) and TRUE by any number that is not zero (normally 1).

So we can safely say that TRUE is NOT FALSE and FALSE is NOT TRUE. There and everything after ELSE the end of is no inbetween, A few examples:

1 > 2 is FALSE and is held as 0 1 < 2 is TRUE and is held as 1 "abc" < "def" is TRUE and is held as 1 executed. The reason for the extra :

commands like:

PRINT (1>2) PRINT ("abc" < "def") etc.

Now we can see how one of the tricks that programmers use works. As any number that is not zero will be 'taken as TRUE. Try this:-

10 FOR N=-10 TO 10 20 PRINT N, 30 IF N THEN PRINT "TRUE" 40 IF NOT N THEN PRINT "FALSE" 50 NEXT N

We know than N is a number but the computer is stupid and can not tell the difference between a number and a BOOLEAN and so gets fooled.

Now for Sam users who have more ways of using IF type the following:

10 IF 1 > 2 THEN : PRINT "SOMETHING IS WRONG": ELSE : PRINT "EVERYTHI NG IS RIGHT"

Now as a direct command type LIST FORMAT 1 and press enter and you will the IF command now spans many lines. I see the line is redisplayed as:-

10 IF 1 > 2 THEN PRINT "SOMETHING IS WRONG" ELSE PRINT "EVERYTHING IS RIGHT"

and and enter. Then remove the colons after the THEN and ELSE. Now do LIST FORMAT 1 and you will get:

10 IF 1 > 2 THEN PRINT "SOMETHING IS W RONG" ELSE PRINT "EVERYTHING IS RIGHT"

With this form of the IF if the expression is TRUE then everything after THEN and before ELSE is executed the line is ignored. If the expression is FALSE then every thing between THEN and ELSE is ignored and everything from ELSE to the end of the line is is so than when you use the formatted You can prove this by typing in listing it is easier to see which parts belong to THEN and which to ELSE as I hope the above example shows. For reasons of printing clarity listing in FORMAT are always printed with LIST FORMAT 0 so the extra colons can be seen.

> With all the forms shown so far there is a problem that everything has to be on one line, and as a result that line can get very long and unmanageable. So overcome this and to add more confusion the Sam has yet another version of IF. This is the one that does not have the THEN after the expression. eg

10 IF 1 < 220 PRINT "THATS FINE" 30 ELSE 40 PRINT "THATS WRONG" 50 ENDIF

What happens now can be seen if you use LIST FORMAT 1 once more. If the expression is TRUE then everything between the expression and the ELSE is executed. If it is FALSE then everything between the ELSE and ENDIF is executed. The difference is that would hope that you can see that the ELSE part need not be present (ie lines 40 & 50) but you do need to have an ENDIF somewhere to stop the IF.

The next problem you will have is

understanding the relationships between variables in expressions. You understand. (I hope). know what I mean the  $\langle , \rangle, \langle \rangle, =, \rangle =,$ called comparative <= These are operators, big name small job. I hope you know thay are read as "is less than", "is greater than", "is not equal to", "is equal to", "is greater or equal to", "is less or equal to" (you know now!). These should not be confused with the BOOLEAN operators AND, OR and NOT. Also be aware that as in ordinary arithmetic anything in brackets is worked out first.

When you compare two things with a comparative operator the result is, as we have seen, a BOOLEAN. You can then use multiple BOOLEANs by using the BOOLEAN operators. eg

IF (1 < 2) AND (2 < 3) THEN....

This works out as IF expression 1 is TRUE AND expression 2 is TRUE THEN .... I would hope the result of using OR is obvious. The one that catches people out is NOT.

IF NOT (1 > 2) THEN

All that NOT does is make TRUE FALSE and FALSE TRUE. So IF NOT (1 > 2) THEN is identical to IF (1 < 2) THEN.

So why have it? It is there to make the program read more like English. Other things that are equvilent are:

(	a	$\langle \rangle$	b	)	NOT $(a = b)$
(	а	>=	b	)	$NOT^{(a < b)}$
Ċ	а	<=	b	)	NOT $(a > b)$

I do know of languages where the three operators on the left do not exist and you have to use those on the right but then you can end up with hard to read conditions like:

IF NOT (A = B) AND NOT (A > C) AND NOT (A < D) THEN

Which in basic would be

IF	(A	<>	B)	AND
	(A	<=	C)	AND
	(A)	>=	D)	THEN

is easier to read and Which

Finally another trick that is used quite a lot is the reverse of the trick mentioned earlier. Here instead of tricking the computer into using a number as a BOOLEAN it can be tricked into using a BOOLEAN as a number.

For example:

10 LET X\$ = INKEY\$ 20 PRINT AT 0,0;(X\$>"a")+(X\$>"o") 30 GOTO 10

I won't tell you how this works but I hope that if you can't see it then you will type it in and experiment. When run a number will be printed at the top left of the screen pressing various keys will have different effects.

I'm sorry I've got carried away and only answered one letter this month I will try and do better next month. Meanwhile send your problems to:

Nev Young, Format Help Line, 70 Rainhall Road, Barnoldswick, Colne, Lancs, BB8 6AB.

#### FORM-FEED

At last, a complete index to Format magazines. Yesl With FORM-FEED you have the entire Format collection at your fingertips, and need never hunt through every issue to find the article you need. FORM-FEED is the same size as i Format, and is divided into two sections - one general index and a special SAM index. available FORM-FEED is from Araboman Publishing, for only £3.50 (£4.50 for non-EC residents), and that covers p&pi Every issue up to last month's is covered. Don't miss out! ORDER NOW! Send you cheques or P/Os, made payable to "Araboman Publishing", to: ARABOMAN PUBLISHING 375, Whitton Avenue East, GREENFORD, Middlesex, UB6 OUT [Proprietor: D. Jones]



1000s of 48K programs for your SAM. work without the need for any conversion. Most other programs need only minor changes, All the extra SAM keys work in Spectrum mode. Uses SAM's parallel printer port and up to 360K of SAM memory as a RAMDISK. PLUS D and all OPUS disks\* can be loaded into SPECMAKER and saved to SAM disk. Can now convert files between Messenger & SPECMAKER format and so save on valuable disk space. Supplied on 3.5" Clisic \*Master Dos & Master basic required for single density OPUS

UNIDOS Version 2 of the incredible new DOS from Steve Warr for the PLUS D and DISCIPLE. Same DOS file for both systems. Random files. Sub directories. Hundreds of files on one disk. Hidden files. Protected files. Copy any file of length without resetting. eny Incredibly versatile screen dump routines. Error trapping. Many more features. Compatable with ail Spectrums\*. Over 20 programs now included on the clisk. State if ROM for PLUS D or DISCIPLE, disk size and number of tracks required when ordering. (PLUS D, 3.5 inch 80T will be sent otherwise) \*+2A/+3 restricted to 48K mode.

**PC-Suite**. From the author of SPECMAKER S.D. Software brings you PC-SUITE. Now you can transfer your IBM data files by reading and writing IBM disks on your Sam. PC-Suite will let you format IBM disks on Sam. Write Sam basic programs on your PC.AT. Use PC-Suite to copy Sam data files to PC disk and print them on a high quality laser printer. Many more uses.

nb. Not a PC emulator.

) PRICES		NON MEMBERS
UNIDOS	£19.95	£25.95
Createfile Manual	£ 5.50	£ 6.50
Specmaker	£ 9.95	£12.95
Specmaker Upgrade	£ 6.50	£ 8.00
PC Suite		£25.95
IBU* /SAMIBU	£ 3.50	£ 4.90
DBU*		£ 5.50
File Convertor*	£ 4.50	£ 5.30
Hackers Workbench*	£ 8.50	£ 9 <b>.9</b> 0
🗰 GDOS programs still available 🛪		
POSTAGE £0.50	DO NOT FORGET Y	OUR INDUG
(£1.20 OUTSIDE UK)	MEMBERSHIP NUM	BER
<u>S D Software, 70 Rainhall Road, Ba</u>	rnoldswick, Lancashire, Er	gland, BBO GAB,



By:- Brent Stevens.

First, an explanation about SAMsational Software issue 2. The release of the catalogue was delayed for around a month for various reasons, and I had hoped to let you know about this last month but my article arrived too late for FORMAT's deadlines. We have had our work cut out with orders flying through the letterbox which are then going out to the PD producers just as quickly as they can.

Issue 3 will be due in time for Christmas (late November/early December) and the same launch delay problems should not occur, as we now have the experience in dealing with them.

There is now an indication on the quality of discs listed, ranging from VERY POOR to SCPDSA AWARD WINNERS. Don't be put off if a disc hasn't got an award. Many discs with good or fair are still worth buying. Because of the new system, some discs that were previously given SCPDSA AWARDS may be marked as good, but get them all the same!

As many of you may notice from SAMsational Software, there are many more discs available (over 100), in fact, there are more than double the discs there were previously. This means that the software now caters for a wider range of needs, and the same increase will happen with issue 3, where some educational software is in the pipeline.

Look out for the new prices. Fastline has dropped most disc prices from £2.20 to £1.50, and the Enceladus discs have been reduced from £3.99 to £2.50. There's no excuse not to get hold of these very good discs now. A few new software producers have made an appearance, as detailed below, and

the occasional disc has had a price increase to beat the effects of recession (and £400 overdraft). Overseas postage and packaging charges are also reduced. Now the post office has put stamp prices up yet again, I wonder if everyone can keep up with the low prices.

One last change for this month. Quality indications, prices and order codes are listed separately at the end of the article, as in SAMsational Software. This prevents small mentions getting skipped over, and is generally easier to use. Thanks to a Mr P.Sara from Bristol for that idea (Hi Phil!).

Now onto the reviews:-

Arcadia is a newcomer to the SAM PD scene. It looks very good for it's first issue. There is a reasonable editorial section, very good reviews, and 2 games. Columns is a Tetris clone where there are blocks falling from the top of the screen. The only difference is that each large block consists of 3 small blocks joined together, and have to land to form a column of 3 or more of the same style of blocks. Sometimes a chain reaction happens, where 1 column will make others appear beside it and so on. After a few pratice games, you will be playing this for hours. The second game is Crossword Puzzle. Answer the simple clues of the crossword given. All the programs and presentation have a pleasant finished-off appearance, and it can be seen that a lot of hard work has gone into this disc. On it's first issue, it is already proving to be quite popular, and I can see plenty of potential for future issues.

 sample demo discs, each holding the best quality samples available to date. BLINK DISK 3 (D-EURO001) had the kylie samples on, BLINK DISK 2 has a second 512K Kim Wilde demo (the first was on the SCPDSA demo disc) and the 512K version of Gary Moore's THUNDER. those Coupérians who haven't For upgraded to 512K (and you should do soon, because you are missing out on new software), BLINK DISK 1 has a third Kim Wilde demo (256K), and Def Leppard's Animal. This disc doesn't have a blank screen when playing, and the visual FX are fantastic. Worth Amiga owning getting impress to friends.

Integrated Logic are back doing PD software. Their Amiga IFF screen converter (not PD) has been producing some very good results, and now fans of Nightbreed can look at all the characters from the film as digitised screens. The quality is very good, and the disc is nicely presented. Note this disc requires MasterDOS. They have also converted a popular PD disc with various screens, but that wont be mentioned here.

FRED issues 11, 12, 13 and 14 are all out now (shows how long I have been away). Issue 11 is a double disc issue, hence is twice as expensive as normal. There's some great stuff on PURGE this disc. The game demo features incredible intro music, which thought was sampled sound being I overlayed onto different tracks. This demo is also playable as a vertically scrolling shoot-em-up, with different weapon types. Look out for plenty of smaller demos and programs. Encounters makes another appearance with Z.Green (are you getting a bit bored with him Bob, because methinks there is more of him to come!), yet another part of the machine code tutorial, and the odd game. This is a big issue and is worth every penny.

FRED 12 has some good samples on it. Ever heard the Megablast music on the ST or Amiga version of Xenon 2 by Bomb the Bass? Well, there's a Coupé version (of the music, not the game) being a sample of the ST version, and

is probably just as good. There is also a plethora of demos (isn't there always?). Great presentation.

FRED 13 features yet another sample. It seems like a new feature on FRED discs. Gauntlet players will recognise the tune taken from the ST. The Gods demo features a well animated sprite that can be controlled to run, jump, fight and turn. This type of thing is ideal in learning how to do such things in your own programs. There is a QL to SAM BASIC file converter. If anyone can test this out then let me know how you get on. There's quite a few simple utilities for this disc, and another part of the machine code tutorial.

FRED 14 gets a mention next month, because my copy was pinched from the last All Format's show in Birmingham (sorry Colin).

Now for a diary program. Dan Brice has produced an easy to use diary which differs from most PD diary-like programs in that it comes with printed documentation, and text files are saved as screens. The text editor is fast and responsive, and a password facility is incorporated to prevent anyone looking through your secrets!

Dave Tonks has been busy on his Amiga and ST converting some of the more popular animated demos from Amiga and ST PD libraries. They are distributed courtesy of the great disc mag SAM Supplement, which gets a review next month.

The first of his great conversions requires 1.2Mb, and you will also need MasterDOS. This demo is the AT-AT Walket demo. If you don't have a clue what this is about, then let me put picture. Remember a you the in brilliant film by George Lucas called Star Wars? Well, the AT-AT Walkets come from the sequel - The Empire They are Strikes Back. giant mechanical battle machines; looking а bit like camels; manned by the Empire, and are on their way to crush the Rebel Alliance.

The next Dave Tonks Demo features 3 conversions. Frog on a swing is the first, which features a cute frog on a swing (predictable or what!), but the demo features smooth animation with inertia effects, taken from the Amiga. Stealth Flypast features filled in wireframe graphics of a Stealth fighter flying quite quickly over a landscape. This was also convered from the Amiga. Now an Atari ST conversion Newton's cradle - Great artwork animation of the kinetic energy device that also features a realistic inertia effect. All these demos are in colour, and are probably some of the best around (hence the reason that they are award winners).

DATON, as Dave is known to some Coupé users has produced quite a large range of other demos, all of which are very good quality. You can find more by writing to the Supplement address, or getting next month's FORMAT!

That's about all for this month. Here's the order codes and prices for the items mentioned this month:-

ORDER	DESCRIPTION	PRICE	NEM.	RATING
D-ARCADOI	Columns game	£2.00	256K	AWARD
U-DABROO1	Notable diary	£2.00	256K	GOOD
D-EURO002	K.Wilde 2/Gary Moore	£1.25	512K	GOOD
D-EUROOQ3	KW3/Def Leppard Animal	£1.25	DUAL	AWARD
D-INTLOOI	Nightbreed slideshow	£3.00	256K	GOOD
	Demos & samples	£1.70	256K	AWARD
M-FRED012	more demos & samples	£1.70	256K	AWARD
	Yet more demos & samples	£1.70	256K	AWARD
M-FREDO14	See nert month	£1.70	256K	
D-SUPPOO2	Walker Demo	£2.00	1.2Mb	AWARD
D-SUPPOO3	Frog/N.Cradle demos	£3.99	512K	AWARD

Send cheques, IMO's or PO's, all payable to SCPDSA, to the following address:- SCPDSA.

42, Eaton Drive, Kingston Upon Thames, Surrey, KT2 7QT.

Anyone producing PD software for the SAM Coupé should also drop me a line at the above address (send samples if you can) and I will try to give you a mention.

### VTX5000 MODEMS - GET ON LINE

Spectrum/+ £15, +2A/+3 £20, 128K/+2 ring for details (add £3 per unit for overseas delivery)

### THE FIXIT £9.50


Lets 48k addons run on your +2A/+3 (add £1 for overseas)

ALSO AVAILABLE:- +3 Tape leads £3.50, Keyboard Membranes - 48K Rubber £4.50 Spec+/128K £7.50

### \*NEW\* SAMPLIFIER £20 \*NEW\*

Self contained stereo amp which is powered from SAM. Plugs into lightpen port. Stereo 3.5mm socket will drive headphones or speakers. Speakers available for £5 pair.(For overseas delivery please add £1 for amp, £2 for amp and speakers)

B.G.SERVICES (Brian Gaff). 64, Roebuck Road, Chessington, Surrey, KT9 1JX. Tel 081 397 0763 Please allow 28 days for delivery





LONDONDNOV. 3 ROYAL HORTICULTURAL HALL GREYCOAT ST VICTORIA TUBE

MIDLANDS NOV. 10 NATIONAL MOTORCYCLE MUSEUM JUNCTION 6, M42

SCOTLAND DEC. CITY HALL CANDLERIGGS GLASGOW

LONDONDDEC. 14 ROYAL HORTICULTURAL HALL GREYCOAT ST VICTORIA TUBE

NORTH DEC. 15 UNIVERSITY OF LEEDS SPORTS CENTRE CALVERLEY STREET

## AMIGA, PC, ST, CONSOLES, 8 BIT. Huge savings on everything computing.

Sole agent for advance, no queue tickets and stand sales; JRMH.

### Tel·0225·868100 Fax·0225·868200

ADMISSION £4.00.

STANDS FROM ONLY £60.00.

ALL FAIRS 10AM – 4PM.

AMPLE CAR PARKING AT ALL VENUES.

The All Formats Computer fair is owned and organised by Bruce Everiss.

**U898 299 389** Proprietor Bruce Everiss, P.O. Box 71, Bishops Itchington CV33 0XS CALLS CHARGED AT 36p PER MIN CHEAP RATE & 48p ALL OTHER TIMES.



Text By:- Carol Brooksbank. Program By:- Tony Wood.

Tony Wood's Spectrum/PLUS D suite of programs provide a quick and easy way of printing logos for your headed notepaper, compliment slips and so on, and of printing decorative borders.

But first, you must produce your logo design. You can use an art package, BASIC or what you will to produce a screen containing your motif. I imagine you would like to try the routines out without reaching for an art package to design something first, so I have written a short BASIC program, Listing 1. It produces one segment of the traditional Greek key border pattern in the top left corner of the screen, and then saves the SCREENS under the name "BORDER".

#### LISTING 1.

10 CLS 20 PLOT 0,175 30 DRAW 0,-40 40 DRAW 40,0 50 DRAW 0,32 60 DRAW -24,0 70 DRAW 0,-16 80 DRAW 8,0 90 DRAW 0,8 100 DRAW 0,8 100 DRAW 0,8 100 DRAW 0,-16 120 DRAW 0,-16 120 DRAW 0,32 140 DRAW 40,0 150 SAVE d1 "BORDER"SCREENS

If you are going to use a motif in a repeating border, it is helpful to make the design fit exactly into the Spectrum character squares horizontally so that there is no gap between the repeats. If you are using a graphics package, most have a grid overlay which helps, or if you are using BASIC, make sure that the overall width of the motif is a multiple of 8 pixels. Listing 1's motif is 48 pixels wide. Now to turn to Tony's programs, Listing 2 is the code poker which produces the "LOGO\_C" code block. Type in and RUN this program. If all is well, the code will be saved to the disc. If you have made a mistake in entering the DATA, the program will stop with an error message giving the line number in which the mistake occurred. Put it right, re-save and RUN the program again.

#### LISTING 2.

- 1 REM \*\* CODE POKER \* \*
- 5 CLEAR 65007: LET FIRST=65008: LET
- LAST=65203
- 10 LET Q=130
- 20 FOR N=FIRST TO LAST STEP 7
- 30 LET CHECK=0
- 40 FOR B=0 TO 6
- 50 READ A
- 60 POKE (N+B),A
- 70 LET CHECK=CHECK+A
- 80 NEXT B
- 90 READ A
- 100 IF CHECK<>A THEN PRINT "ERROR IN LINE ";Q: STOP
- 110 LET Q=Q+10
- 120 NEXT N
- 125 SAVE D1"LOGO\_C" CODE 65008,196
- 130 DATA 42,236,253,34,238,253,237,12 93
- 140 DATA 75,232,253,197,237,75,234,13 03
- 150 DATA 253,205,157,254,62,106,18,10 55
- 160 DATA 12,237,67,234,253,237,91,113
- 170 DATA 236,253,6,8,126,18,36,683
- 180 DATA 19,16,250,237,83,236,253,109 4
- 190 DATA 193,13,197,12,65,16,218,714
- 200 DATA 58,234,253,237,75,232,253,13 42
- 210 DATA 89,145,237,75,234,253,79,111
- 2 220 DATA 4,237,67,234,253,193,75,1063
- 230 DATA 16,194,205,95,254,205,63,103 2

240 DATA 254,201,42,238,253,237,75,13 00 250 DATA 232,253,197,65,197,62,8,1014 260 DATA 6,8,203,30,203,17,16,483 270 DATA 250,113,35,61,32,243,193,927 280 DATA 16,237,193,16,232,201,42,937 290 DATA 238,253,237,75,232,253,197,1 485 300 DATA 65, 197, 30, 128, 229, 14, 0, 663 310 DATA 6,1,123,166,254,0,40,590 320 DATA 3,121,128,79,203,32,35,601 330 DATA 48,242,225,197,203,59,48,102 340 DATA 231,17,7,0,167,25,6,453 350 DATA 8,209,115,43,16,251,35,677 360 DATA 17,8,0,167,25,193,16,426 370 DATA 207,193,16,202,201,120,230,1 169 380 DATA 24,103,203,244,15,15,15,619 **390 DATA 246,88,87,120,230,7,15,793** 400 DATA 15,15,129,111,95,26,201,592

Once the coue block is saved, type in listing 3, LOGOMAKER itself. This program, with the machine code, converts your logo into a DATA array, gives you a sample print, together with information you need to use the array in other programs, and saves the array to disc.

#### LISTING 3.

- 1 REM \*\* LOGOMAKER \*\*
- 10 CLEAR 39999
- 20 LOAD D1"LOGO C"CODE
- 30 INPUT "SCREEN FILE NAME?", LINE N
- 40 INPUT "TOP LEFT CORNER ROW, COL?", Y,X
- 50 INPUT "ENTER ROWS/COLS ?", R, C
- 60 REM LOAD DATA INTO M.CODE ROUTINE
- 70 LET ADDR=40000
- 80 LET H=INT (ADDR/256): LET L=ADDR-256\*H
- 90 POKE 65000, C: POKE 65001, R: POKE 65002,X: POKE 65003,Y: POKE 65004 ,L: POKE 65005,H
- 100 PRINT AT 10,1; "INSERT DISC WITH S CREEN FILE"''" PRESS ANY KEY ": PAUSE 0
- 110 LOAD D1; NSSCREENS
- 120 RANDOMIZE USR 65008
- 130 LET COUNT=C\*8: LET HC=INT (COUNT/ 256): LET LC=COUNT-256\*HC
- 140 PRINT #1; "CREATING DATA ARRAY": D IM QS(R,COUNT)
- 150 FOR L=1 TO R

160 FOR F=1 TO COUNT

- 170 LET A=PEEK ADDR: LET QS(L,F)=CHRS а
- 180 LET ADDR=ADDR+1
- 190 NEXT F: NEXT L
- 200 BORDER 1: CLS : PRINT #1; "PRINTIN -G LOGO"
- 210 REM First. Stop DOS altering prin ting.
- 220 POKE @6.1
- 230 LPRINT CHR\$ 27; CHR\$ 51+CHR\$ 1: RE M Set min Line Feeds.
- 240 REM Loop for number of lines.
- 250 FOR I=1 TO R
- 260 LPRINT CHR\$ 27; CHR\$ 75; CHR\$ LC; CH R\$ HC;Q\$(I);CHR\$ 27;CHR\$ 74;CHR\$ 21
- 270 NEXT I
- 280 LPRINT CHR\$ 27; CHR\$ 51+CHR\$ 36: R EM Set Normal Line Feeds.
- 290 POKE @6,0
- 300 BORDER 7: CLS : PRINT #1; "SAVE LO GO DATA ARRAY Y/N"
- 310 LET IS=INKEYS: IF IS="" THEN GOT 0 310
- 320 IF IS="N" OR IS="n" THEN STOP
- 330 INPUT "FILE NAME ?";N\$
- 340 LPRINT N\$;" =DIM Q\$(";R;",";C;"\*8 )": LPRINT "HC=";HC;" LC=";LC
- 350 SAVE dl;NS DATA QS()

360 STOP

In line 30, you are prompted for the SCREENS filename - "BORDER" for our Greek key motif SCREENS. Line 40 asks for the row and column numbers of the top left corner of the motif. Our motif is in the top left corner of the screen, so these are 0,0. Line 50 requires the size, in rows and columns. The Greek key is 6 rows x - 6 columns. Line 60 starts a routine that POKEs these values into the machine code variables, loads the screen, and calls the machine code routine to convert the motif into a string of bytes stored from address 40000 onwards.

Line 130 calculates the width of the motif in pixels, and converts this to the 2-byte form. HC is the MSB of the width, and LC the LSB. These numbers will be printed with the motif on the printout produced by the program, they are required in the because programs which use the data array set

up in lines 140 to 190. The dimensions LISTING 4. of the array are the number of screen rows in the motif and the number of pixels in its width, and the motif bytes are loaded into the array from the workspace at 40000.

Line 200 begins the printing of the sample logo. After the motif has been printed the array dimensions and bit-image data are also printed and then the DATA array is saved to the disc. Fig.1 shows the printed output of LOGOMAKER using our Greek border.




B1 = DIM Q\$(6,6\*8)HC=0 LC=48

Fig.1.

Having converted a logo to a DATA array and saved it to disc, what use is it? Tony has sent us two demo programs. Listing 4 is the program which produces Tony's invoices, Fig.2. For this he has used the DATA array for his own logo, "TAWLOGO", but if you wanted to use our Greek key motif, would first change the array you dimensions in Line 30 to (6,6\*8). It doesn't matter what letter you give Y\$, the array, Q\$ or but the dimensions must be the ones from the LOGOMAKER printout. In line 50 you set the bit image data copied from the printout. In line 150, the number of times the loop repeats must match the first figure in the DATA array. dimensions. Tony has used plenty of statements to show where the REM program is sending printer codes and their effect, and you can see how he uses the logo printing along with his address and other information like date and invoice number.

- 10 LET INVNUM=27008
- 20 LET D\$="17/06/91"
- 30 DIM Y\$(10,15\*8): REM Logo is 10 1 ines high by 15 characters wide
- 40 LOAD D1 "TAWLOGO" DATA Y\$(): REM L oad logo into array.
- 50 LET M\$=CHR\$ 27+CHR\$ 75+CHR\$ 120+C HR\$ 0: REM Esc "K", 120 bits.
- 60 LET ES=CHRS 27+CHRS 27+CHRS 69: R EM Emphasized Mode On. Note doubl e CHRS 27 because we only use it with POKE @6 = 0
- 70 LET FS=CHR\$ 27+CHR\$ 27+CHR\$ 70: R EM Emphasized Mode Off. Note doub le CHR\$ 27 as above.
- 80 LET LS=CHR\$ 27+CHR\$ 74: REM Code for single n/216 Line Feed, To be followed by value for n.
- 90 LET NS=CHRS 27+CHRS 51: REM Code to set n/216 Line Feeds (SEE EDIT OR'S NOTES).
- 100 REM START OF PRINT ROUTINE.
- 110 LPRINT ES;" YOUR ADDR ESS AND TELEPHONE NUMBER COULD GO HERE";F\$
- 112 LPRINT
- 120 POKE @6,1
- 140 LPRINT N\$; CHR\$ 1: REM Set minimum line spacing.
- 150 FOR 1=1 TO 10: REM The number of lines in the logo.
- 160 FOR J=1 TO 2: REM The number of t imes to print each line of the lo go(the more the darker, good when your ribbon needs reinking).
- 170 LPRINT M\$;Y\$(I)
- 180 NEXT J
- 190 IF I=3 THEN POKE 06,0: LPRINT TA B 60;E\$; "DATE: ";F\$;D\$: GOTO 220
- 200 IF I=5 THEN POKE @6,0: LPRINT TA B 60;E\$; \*INVOICE: \*;F\$; INVNUM: GO TO 220
- 210 IF I=7 THEN POKE @6,0: LPRINT TA B 60:ES; "TAXPOINT: ";F\$;D\$: GOTO 220
- 220 POKE @6,1
- 230 LPRINT LS; CHR\$ 22; REM Throw 22/2

YOUR ADDRESS AND TELEPHONE NUMBER COULD GO HERE



DATE: 17/06/91 **INVOICE: 27008** TAXPOINT: 17/06/91

Fig.2. ALL DONE. YOU CAN NOW ADD LINES TO PRINT THE REST OF THE INVOICE.

16" May need changing on your pri other, as produced in LOGOMAKER while nter.

- 240 NEXT I
- 250 LPRINT NS; CHRS 36
- 260 POKE @6,0
- 270 LPRINT "ALL DONE."'"YOU CAN NOW A DD LINES TO PRINT THE REST OF THE INVOICE."

Listing 5 is the program which prints decorative borders, producing Fig.3.

#### LISTING 5.

- 10 INPUT "Number of repeats?";R
- 20 DIM L\$(6,6\*8): LOAD DI "BORDER" DA TA LS()
- 30 DIM R\$(6,6\*8): LOAD D1"BORDER" DA TA R\$()
- 40 REM Insert the array dimensions from LOGOMAKER output
- 50 LET HC=0: LET LC=48
- 60 POKE @6,1
- 70 LPRINT CHR\$ 27; CHR\$ 51; CHR\$ 1: RE M SET MIN LINE SPACING
- 80 LET SS=CHR\$ 27+CHR\$ 75+CHR\$ LC+CH RS HC
- 90 FOR I=1 TO 6
- 100 FOR J=1 TO 2: REM DARKNESS.
- 110 FOR L=1 TO R
- 120 LPRINT S\$;L\$(I);S\$;R\$(I);
- 130 NEXT L
- 140 LPRINT
- 150 NEXT J
- 160 LPRINT CHR\$ 27; CHR\$ 74; CHR\$ 21: R EM DO LINE FEED.
- 170 NEXT I
- EM RESET LINE SPACING
- 190 POKE @6,0



#### Fig.3.

In Lines 20 and 30, Tony has provided for the border to be printed anything up to a whole screen into a using pairs of motifs although in the data array which can later be loaded example above we have loaded the same into a BASIC program for printing into both L\$ and R\$.

Fig.4 shows two different motifs.

fig.5 shows the border produced when these are printed together. This provision makes the border printing much more versatile and there is no reason to stop at two motifs.



LEAFL =DIM Q\$(9,8\*8) HC=0 LC=64



LEAFR =DIM Q\$(9,8\*8) HC=0 LC=64

Fig.4.



#### Fig.5.

The "number of repeats" prompt in line 10 is for the number of times the pair is to be repeated, 2 in the case 180 LPRINT CHR\$ 27; CHR\$ 51; CHR\$ 36: R of Fig.3. Array dimensions are again taken from the LOGOMAKER printout information, as are the bit image data in line 50. The I loop in line 90 must match the first figure - the number of screen rows - in the DATA array.

I am quite sure that you ingenious Format readers will be adapting Tony's listings to print more than two motifs in a border, to print vertical borders as well as horizontal, and so on. His machine code can be used to convert without the need for loading SCREENS or machine code screen dump routines. leaf Many thanks, Tony, for a clever and one a mirror image of the very useful set of programs.

#### EDITOR'S NOTES :-

As LOGOMAKER is such a good idea I have taken the liberty of rewriting the Basic of Tony's LOGOMAKER and the original demo so that they will work with as wide a range of printers as possible. Authors should bear the following points in mind when writing printer routines.

First. Not everyone has an Epson compatible printer so if you can avoid the use of Esc "\*" for bit image graphics. In this case Esc "K" has been used instead of Esc "\*" 4, as Esc "K" is available on IBM type printers as well.

Second. Most people have their printers set up to do an Auto Linefeed after Carriage Return. This is the default expected by Interface One, PLUS D, BBC and many other computers. However, many have their printer set so that a Linefeed (CHR\$ 10) must be sent by the software, this is the default with IBM PC type machines. This causes a problem, not every printer has dip-switches in an easy to reach place. Also not every printer can over-ride the dip-switch by software control.

The simple answer is to set the line spacing to 0/216 inch, so no advance will take place unless you send the special command to feed the paper an exact amount. Again, not every printer will allow 0/216, some will only allow 1/216 (although in many cases this will not produce any actual movement). This is the option I have chosen to use as it allows every Epson and IBM compatible printer I have come across to work. It also allows for over-printing when necessary. In fact, where the printer does actually do a 1/216" line feed this produces a much better result as it tends to fill in the gaps between the dots. The command Esc "J" is then used to send an exact line feed when required. The actual number that follows the Esc "J" needs to be experimented with. On the range of printers I have tried the number ranged from 20 to 24. If you get slight gaps then lower the number,

slight squashing and you need to raise the number.

So far I have not found a dot matrix printer that this printing method fails to work on, and I have so far tried seven (including two quite old machines).

Finally, I have had this program running on SAM. Run the main LOGOMAKER program under one of the Spectrum emulators, save a code file starting at 40000 and as long as it needs to be. Rewrite in SAm Basic the loop that fills the array, load your saved code file into a convenient place in memory and run the routine to make a SAM array. From then on use the array in the same way as you would on а Spectrum. I'm sure someone will soon come up with a way of converting Mode 4 screens into arrays, I think it could even be done in Basic.



Educational Software for both School and Home use. The range embraces Infant and Junior work, and covers the new NATIONAL CURRICULUM requirements in Maths and English.

Programs are available for the SAM Coupé and all Spectrums from the 48K. onwards - even the +2A - and will work in 48K or 128K modes. They can be supplied on cassette, microdrive cartridge and most types of disc.

SAE for lists, please B.SEYMOUR, 25, CHATSWCRTH GARDENS, SCARBOROUGH, NORTH YORKSHIRE, YO12 7NQ. Phone, any time, 0723 372621.





THOUGHT SPOT. By:- Jeremy Cook.

Good day to one and all. Here we are once again with a collection of puzzles of all ages, hopefully for people of all ages. I usually try to give some puzzles that most people should be able to solve and also some harder ones that should take more thought. If I am not succeeding, please let me know.

I thought that I would try an easier(?) prize puzzle this month, with the prize being (all together now...) ONE YEARS FREE SUBSCRIPTION to FORMAT. Perhaps I should call the prize something; "The Cook Award" has been suggested. I would still have to explain what it was each time so I probably won't bother. Besides, nothing else would have quite the same ring to it, would it?

Following these delightful little problems is, you'll be pleased to know, another prize puzzle result. I am beginning to get on top of them, and I shall try and bring you right up to date with them somehow.

#### PRIZE PUZZLE NO.12 : ROUNDABOUT

What I would like you to do this month is write a program that asks for a number, and then draws on screen a figure with that many sides. So, for example, if 5 is input, then a pentagon is to be drawn. But wait, for that is not all I require. Next your program should request coordinates for the centre of rotation, and the angle in degrees for each rotation. Then the figure should be rotated the given number of degrees clockwise, about the given centre. Note that the old figure should be erased at each rotation.

Since this problem is a bit mathematical in nature, I shall show you how to rotate a single point. First note that computers usually work in radians, which is a different angle measure to degrees. Hence angles need to be converted: radians = PI\*degrees/180. Say the coordinates of the point are (x,y), the centre of rotation is (cx,cy) and the angle to rotate is r radians. Then the new x-coordinate is (x-cx)\*COS(r)+(y-cy)\*SIN(r)+cx, and the new y-coordinate is (y-cy)\*COS(r)-(x-cx)\*SIN(r)+cy (it may be an idea if you check this, just to make sure). All other details you will have to work out for yourself.

I want your programs to be as neat and short as you can make them, and sent in by 1st December 1991 to:-

Jeremy Cook (Thought Spot) 6, Burgoyne Road, Sunbury-on-Thames, Middlesex, TW16 7PW.

(Note that discs/cassettes will only be returned if an SAE is enclosed).

Beyond this point you will find all sorts of mind mangling muzzles, sorry, puzzles to get your brain out of reverse.

#### BATH TIME

A bath can be filled by one tap in seven and a half minutes, whilst it takes the other tap six minutes. With the plug out it takes a full bath five minutes to empty. If both taps are on full and the plug is out, will the bath fill up, and if so, how long will it take?

#### **NINETEEN**

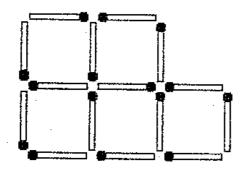
What is the cube root of nineteen? And before you rush to your abaci and come up with 2.6684... let me explain. In this sum the digits have been replaced by letters, thus the word

"nineteen" stands for an eight digit number, the cube root of which works out exactly as a three digit number. Diamound:- I have given Each letter represents only one digit information for this to be worked out and no digit is represented by two different letters. Note that the answer may contain any digit, whether already used or not. You may find a Paragraph:- contained no "e", which is computer useful for this one.

#### MATCH PLAY

The diagram below shows an arrangement of matches. Can you do the Heads and Tails - MAGNET following to this arrangement:

- 1. Remove 1 match to leave 4 squares.
- 2. Remove 2 matches leaving 3 squares.
- 3. Remove 3 matches leaving 5 squares.
- 4. Move 4 matches to make 11 squares.



puzzles by Eric Day)

#### CROSSWORD?

Using the letters in TIGHT TEATIME GAME, complete this square in which the same five words read down as well as across.

CROSS				
R.			•	
0.	•			
s.		•		
s.				

We come once again to the bit at the end that concludes this spot, and me I can't change things can I? where I say thank you for joining me. Please don't forget the prize puzzles; keep 'em coming. Do you need more program has the queens hitting each time, more help, more anything? If you other over the head with various clubs have something to say, then write to and swords, before they are placed in me at the above address. Thank you to their those who have written and entered the Unfortunately, all the placings are puzzles. If you sent an SAE you will predetermined and not calculated. Nice get your disc/tape back eventually; graphics - shame about not using the please bear with me, thank you.

#### SOLUTIONS TO SEPTEMBER'S PUZZLES

enough despite the mistake, but here is the answer: A=5, B=40, C=796, D=2318

the most common letter in the English language

On Average: - 210 miles per hour.

Point	to	Point:-	BAEDC
			DCBAE
			AEDCB
			CBAED
			EDCBA

Round Trip:- your answer is too big, go and look at the problem again. So you think you're right eh? Well the answer is after 27 months.

- \* - \* - \* - \* -

#### PRIZE PUZZLE No.8 - WINNERS AND THINGS

You probably know that I am a bit (I was reminded about these match behind with these reports, but I'm getting there. I could just decide on the winners and print their programs, but would you want that? Do you find my ramblings on these problems of any use? Unfortunately, lack of space usually stops me from saying as much as I would like.

#### QUARRELSOME QUEENS

Only Six people sent in entries for this puzzle. If I don't start getting a lot more Bob will stop me running the Prize Puzzle. Are they too hard for you? If you don't write and tell

Anyway, D.A.Lorner's entertaining non-attacking positions. computer to work out the problem set.

Roy Gardner and Craig Turberfield means checking everything each time, both took the random approach. That instead of just checking that which is is, place a queen randomly on a row correctly placed. (starting with the first), then continually try to place a random queen on the next row until a position is found that is not in line with any other queens, and so on. If there is no such position, the programs start again at the first row. (I talk of rows, but columns can equally well be used). Both programs can do boards of all sizes.

Roy's of non-attacked checking squares, however, does not work on the diagonals, leaving some queens still able to quarrel. Craig's program checks the diagonals quite neatly by going in each of the four directions, starting from the current position. He uses LET r=r+(d=1)+(d=2)-(d=3)-(d=4), and LET c=c+(d=1)-(d=2)-(d=3)+(d=4), where r,c=current row/column and d=direction.

The other three entrants were D.Wood, Ettrick Thomson and Alan Cox. Alan's program has eight nested FOR-NEXT loops, one for the position of each queen (8x8 board only). At each loop a queen is prevented from being placed in an attacked position by comparing the new queen's position with all the other queens' positions; the difference in columns should not be the same as the difference in rows. Alan also provided a program to generate the solutions from the twelve basic ones by rotation and reflection. This produces 4 repeat solutions from the only symmetrical solution.

D.Wood's program finds all the solutions for boards of any size. The way it does this is to put the queens on the diagonal from bottom left to top right, and then moves the right hand queen of an attacking pair up, wrapping it round to the bottom if necessary. This is repeated, and the valid solutions occur when no queens are attacking. The most noticeable thing about this program is that for boards 6x6 and bigger it is very slow. It would seem that putting all the queens on the board to start with is not a good idea, probably because it

Ettrick's program also finds all solutions for any size of board. It uses that powerful technique known as recursion, where a procedure is called from within itself. He actually sent in two programs, the second being faster than the first because of better handling of diagonals. I have decided that this program is the best, and thus award the prize to Ettrick, just claim your years free subscription next time you get a renewal notice through.

His program is reproduced below, and requires a bit of explanation. The clock procedure uses system variable FRAMES, which counts the no. of TV frames (50 per second). This variable is also on the the Spectrum at address 23672. Procedure 'show' prints two solutions at a time, the second one being the horizontal reflection of the first. This speeds the program up, but duplicate solutions need to be prevented: the first queen is restricted to one half of the board by rmax; if the number of queens is odd and the first queen is in the middle row (noted in rowl) then the second queen must also be restricted to half of the board. This is checked in line 140, along with whether there are non-attacked rows in the column (row=0 if not). On exit from the procedure (caused by line 140) the program will return to where the of course procedure was called. For col=1 this will be line 70, and for col>1 it will be line 180; this is where the recursion comes in. When exiting the procedure, the variables row and col, which are local, revert to the values they had before the procedure was called.

The position of the queens is held in r\$ as letters, ie. A=1, B=2, etc. Diagonal attack is looked after by diagup and diagdn, which record the presence of queens in the diagonals sloping up and the diagonals sloping down. In any up diagonal the difference between row and column is

(g=no. of queens). To get a suitable array index, q is added, making the 10080 PRINT t DIV 60; ":";t MOD 60 range 1 to 2q-1. Similarly, the sum of row and column is constant for the down diagonals. Thus the diagonals are easily identified, as in line 160. 150, a queen is placed in line 160, necessary.

- 10 REM prize puzzle no.8. Quarrelso me Queens MkII. Ettrick Thomson.
- 20 INPUT #2; "number of queens: ";q
- 30 clock 0: SCROLL CLEAR
- 40 IF q MOD 2 THEN LET odd=1, rmax=1 +q DIV 2: ELSE LET odd=0,rmax=q DIV 2
- 50 DIM r\$(q),diagup(2\*q-1),diagdn(2 \*q): LET n=-1, row1=0
- 60 place 1
- 70 clock 1: SCROLL RESTORE
- 80 STOP
- 100 DEF PROC place col
- 110 LOCAL row
- 120 LET row=0: DO
- 130 LET row=INSTR(row+1,r\$, " ")
- 140 EXIT IF row=0 OR col=1 AND row>r max OR odd AND col=2 AND rowl=rm ax AND row>rmax
- 150 LOOP IF diagup(col-row+q) OR dia gdn(col+row)
- 160 LET r\$(row)=CHR\$ (64+col), diagup (col-row+g)=1,diagdn(col+row)=1: IF col=1 THEN LET rowl=row
- 170 IF col=q THEN :show: ELSE :place col+1
- 180 LET r\$(row)=" ",diagup(col-row+q ) )=0,diagdn(col+row)=0
- 190 LOOP
- 200 END PROC

```
300 DEF PROC show
```

- 320 FOR k=q TO 1 STEP -1
- 330 PRINT r\$(k);
- 340 NEXT k: PRINT
- 350 END PROC : 10000 DEF FN 10=DPEEK SVAR 632
- 10010 DEF FN hi=65536\*PEEK (SVAR 632+2
- 10020 DEF PROC clock q
- 10030 IF NOT q
- 10040 DPOKE SVAR 632,0: POKE SVAR 632+
- 2,0 10050 ELSE
- 10060 LET 101=FN 10, hil=FN hi, 102=FN 1 0

constant, ranging from 1-q to q-1 10070 IF lol<lo2 THEN LET t=(lo2+FN hi )/50: ELSE LET t=(101+hi1)/5010090 END IF 10100 END PROC

Apologies to Spectrum owners since Diagonal attack is checked in line you can't do recursion very easily. But especially for you, I have cobbled and line 180 deletes a queen when together a small program that will do the job as well, though not quite as fast as Ettrick's program. It is a bit inelegant, but I am sure you can improve it.

> 10 INPUT "No. of queens? ";n 20 DIM a\$(n): LET a\$(1)="1" 30 LET a=2: LET q=2: LET c=1 40 FOR t=1 TO a-1 50 IF aS(t)=STRS q THEN LET q=q+1: G 🕚 ото 40 60 NEXT t 70 IF q>n AND a=1 THEN STOP 80 IF q>n AND a<>1 THEN GOTO 220 90 LET ok=1 100 FOR t=1 TO a-1 110 IF a-t=ABS (VAL a\$(t)-q) THEN LET ok=0 120 NEXT t 130 IF NOT OK THEN GOTO 200 140 LET as(a)=STRs q150 LET a=a+1: LET q=1 160 IF a<=n THEN GOTO 40 170 PRINT c; TAB 4;a\$ 180 LET c=c+1 190 GOTO 220 200 LET q=q+1 210 IF q<=n THEN GOTO 40 220 LET a=a-1 230 LET q=VAL a\$(a)+1 240 LET aS(a)=" "

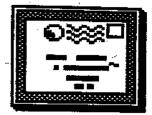
250 GOTO 40

310 LET n=n+2: PRINT n; TAB 4;r\$, That's all folks, see you next time.





# YOUR LETTERS



Dear Editor,

I am DELIGHTED to read the August issue. Ms.Carol Brooksbank's primer on Machine Code has really made my day! **Over** the years MY efforts at comprehending Machine Code Programming have always been abortive. My hopes of mastering this voodoo art has soared again. Of late, I have noticed, that in your excitement with the new baby, SAM, poor "Ole' Speccy" was getting ignored. Carol Brooksbank has certainly resurrected the interest!

Although Spectrum+ 48K are now being assembled in India, the popularity is waning. With the steady decline of PCs, the Graphics and prices of Utility usage is shifting there. The Games area is being taken over by NINTENDOS. SAM has not appeared on the average the content over recent issues scene at all. Software update and support are also missing. I am one of the vanishing breed of Speccy users whose entire business operation still runs on two 128's and two Pluses, supported by two Disciples and four 3.5" drives and a host of peripherals. My word processing is on converted TW128, spreadsheets on modified Omnicalc, investments on Va#trak 6, database on Masterfile, and accounts upto · P/L £. Balance Sheet on custom-written software (in Basic, since I can't program in m/c code!), statistical packages of regression, moving average, and business graphics also custom written in Basic for the same reason as above! Under tutelage of Ms.Brooksbank, I might be able to make my programs efficient and also save on memory space.

Through the kind offices of my associates in the UK I have bought the software range of Betterbytes, and some from S.D.Software. But, I can't search for individual items. locate a more versatile spreadsheet, the Tascalc on tape has extremely poor wonder that the entrance fee to the I/O facilities and does not work on All the disc! Nor can I get

Macmillan's had published good packages some time back. True? I badly need H-E-L-P! P-L-E-A-S-E!!

Arranging for foreign exchange is a major problem, but solvable! Hoping to hear from you soon, thru' FORMAT.

#### Yours sincerely, D.P.Dutta.

I can assure you that you are not our only reader in India and I know there are already a few SAMs in the country, still I understand your problems with software. If any reader can point Mr Dutta in the right direction I will be happy to pass on your letters.

Meanwhile I do not agree that we are neglecting the Spectrum. If you I think you will find the Spectrum gets just as much coverage as it always has. Remember that FORMAT has grown in size since the launch of SAM so that we can devote space to it without neglecting our loyal Spectrum followers. We may well expand further over the next few years as things develope. But mark my words, when I welcome in the new century on January 1st 2001 I still hope to be providing support for Spectrum users. Ed.

Dear Editor,

I wish to bring to your attention the (mis) use of FORMAT binders. I find they are ideal for keepig together all the handbooks and instructions for various hardware and software. Mine is filled with such a Unidos, Masterdos, Samdos, TLW, DISCIPLE, Plus D, Hackers Workbench and other instruction books and life is so much easier now I do not have to

Changing subjects. Why is it Ι Formats Computer Show at good Birmingham is £4 when a radio show at statistical packages. I was told that the same location, using the same

rooms cost only £1 to get in. I was also quoted £20 per 6' table space for the radio show, what do you get for £60 at a Computer show? Perhaps they think that "computers are up market so we can charge more" surely the cost of room hire is the same for all! It is possible many are "happy" to pay the £4 as they do not go to other shows so don't compare the entrance fee. They consider £4 normal whereas I go to many radio related events where £1 or 50p is "normal" some even have "free" entrance. Is it not in the exhibitors interest to put pressure on organizers to keep entrance fees low and so attract more customers?

Yours sincerely, Malcom Perry.

Well first, tnanks for the tip

Malcom, I look forward to selling even more binders now.

On the subject of shows, I both agree and disagree. The All Formats Shows are the same as the radio events you talk about. Those are more often than not organized by amateur groups who are not looking to make much of a profit. They are also not nearly so well advertised.

Having said that, I do agree that £4 is a little extortionate for shows outside London. The average family of four can't afford those sort of price and, as many shows are now on Sundays, they should be for the family. Although lots of people do turn up I believe that a price drop would bring more people in and so result in larger profits for the organizers. What do other readers think? Ed.



Dear Editor,

I have just received my first FORMAT magazine and it is Brill. I am now hooked.

I was typing in the program labelled "BIORYTHEMS" in Vol.5 issue 1 onto my SAM. It worked well. The only thing I could moan about was the colour clash. I had not spent 300 on my SAM for colour clash. So for SAM owners just add the line:-

1 MODE4 : CSIZE 8,8

Now no colour clash.

Yours sincerely, E.P.Russell.

Dear Editor,

I have read the review of your FONT LIBRARY disc and would like to order a copy but what is the difference between the Spectrum version and the SAM version?

\_\_\_\_

Yours sincerely, J.D.Gilroy.

You seem to have misunderstood the product Mr Gilroy. Both the FONT LIBRARY and the MONEY MANAGER discs are SAMSPEC - they work on both the SAM and the Spectrum (using DISCiPLE or PLUS D disc systems of course). There are some slight differences between the utility software on the FONT LIBRARY as SAM users don't need a character designer because there is one already in FLASH.

The idea behind SAMSPEC is that only one manual and one disc need to be kept in stock - both by us and by retailers - to serve both computer users. It also allows people to buy the software to use on their Spectrum know, and still enjoy the benefits when the upgrade to SAM in the future. Ed.

\* - \* - \* - \* - \* - \*

Letters may be shortened or edited to fit on these pages.

to you, our readers, to fill it. Send not be held, in any way, responsible your letters, on any subject you feel for adverts in this column. Trade would interest other readers, to our advertisers contact the publisher for usual address, keep them as short as rates. PLEASE NOTE:- If your advert you can so we can fit in as many as remains unpublished after two issues possible.

SMALL ADS \* \* **\*** 

SAM Coupé, 256k, Masterdos, PCG DTP Pack, Comms Interface, Sphera, SCAssembler, SCFiler, Tasword 2. Technical Reference Manual v3, £200 the lot. Write to Paul Robertson, 144 Maisemore Close, Redditch, Worcs, B98 9LP.

UPGRADED SAM 512k, 1 drive, 2 interfaces, dustcover, samplifier + boxes, manuels, messenger, 16 original software discs + colour monitor Tandi CM-10 for sale. £410 (=35% orrig price) Contact T.Derriks, L.Deoboeckstraat 45, B-1500 Halle, Belgium.

FOR SALE Interface 1 + Microdrive £20, 5.24" 40/80 track maind disc drive £55, Non working 48k Spectrum for spares £10 (believe needs 4 RAM ICs) Centronics printer lead £3.50, Plus D £40. All prices include postage. M.Perry, 216 Marlpool Lane, Kidderminster, DY11 5DL.

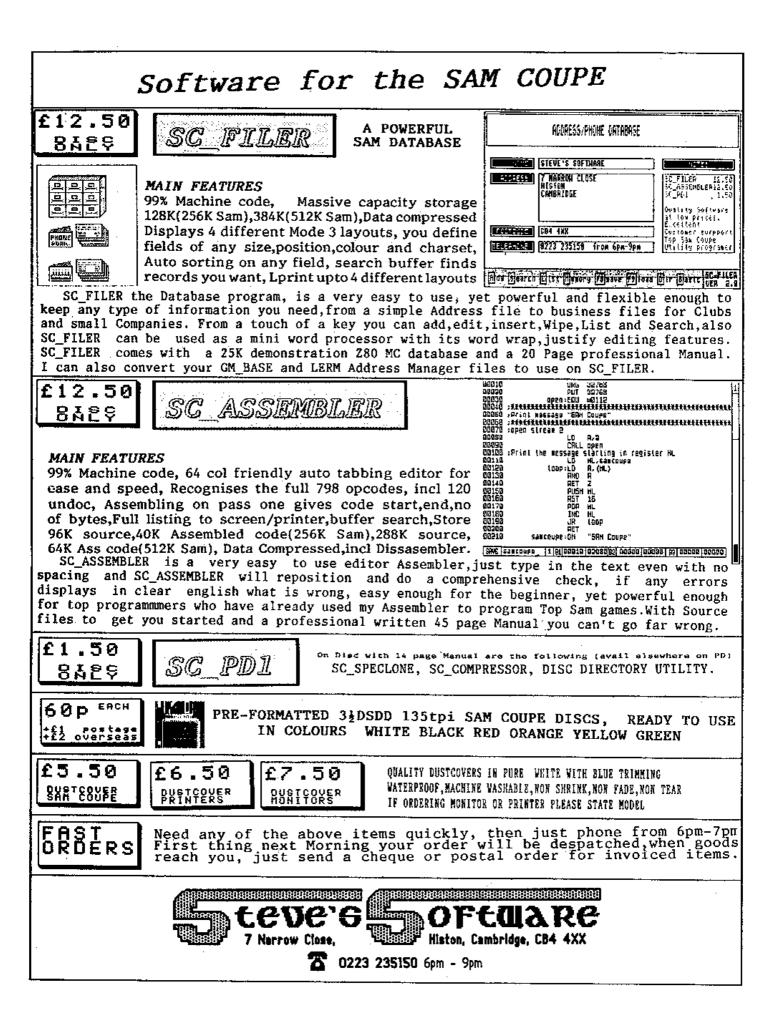
<u>SPECTRUM +2 (gray)</u> with games £50. Ramm Music Machine £15. RS232 to MIDI lead £3. Tasword +2 and Plus D converter £8. Contact Craig on 0964 630446.

<u>SAM Coupé</u> Latest ROM, disc drive, boxed as new with all leads, demo software and manuals. Includes tape recorder, SAMTAPE 2, Defender game and Tech Manual. £120 o.n.o. Ring Garry on 0532-610868 after 6pm.

#### YOUR ADVERT

Selling, Buying, Pen Friends, etc.

Any <u>PRIVATE</u> advert, up to 30 words (subject to acceptance), will be printed FREE in the next available issue. Any software sold must be original, in working order and with This is YOUR letters page so it is up full instructions. The publishers will please send it in again.



#### FORMAT BACK-ISSUES

All issues, from Volume 3 Number 1 right up to the latest issue, are still available. To order quote the Vol No and Issue No. Price £1.50 each, (5 or more £1.25 per copy)

Volume 1 and Volume 2 of FORMAT now available only as complete volumes. Order Code FBI-V1 (Vol.1) Price £10.00 Order Code FBI-V2 (Vol.2) Price £12.00

#### FORMAT BINDERS

a and the state of the

Hardcover binders to protect your valuable magazines. Each will hold 12 issues, easy to insert/remove. Order Code FMB-01 Price £4.50

#### CONVERSION SOFTWARE

For DISCIPLE or PLUS D (supplied on tape). You must have the original tape copy of the software to be converted. Most require latest version of DOS.

ARTCON 48 Converts the 48k OCP ART STUDIO to disc operation. Order Code FST-02 Price £4.50

TASCON 128ConvertsTASWORD 128todisc. All features retained.Order Code FST-05Price £4.50

TASCON +2AsforTASCON 128butconvertsTASWORD +2todisc.OrderCodeFST-06Price £4.50

#### LATEST DOS VERSIONS

G+DOS 2a for PLUS D (ROM 1a) Order Code FST-90 Price £4.50

GDOS 3d for DISCiPLE (ROM 3) Includes new set-up program, far easier to use. Order Code FST-91 Price £4.50

#### SAMSPEC SOFTWARE

SAM + Spectrum software on one disc.

FONT LIBRARY #1. 100 screen fonts Plus support software, easy to use on either computer. Supplied on 80 track disc (state  $3\frac{1}{2}$ " or  $5\frac{1}{4}$ " on order) or special +3 disc (Spectrum files only) Order Code SSD-01 Price £6.95

MONEYMANAGERAdvancedPersonalBudgetingSystem,Spectrumversionrequires128k/+2 (not +3)Supplied on80track disc (state  $3\frac{1}{2}$ " or  $5\frac{1}{4}$ ")OrderCodeSSD-02Price £12.95



#### HARDWARE

S.P.I. - SAM's Parallel Interface. Parallel Printer full feature A Interface. Totally compatible with SAM's ROM and DOS printing routines and with utility programs like FLASH and TASWORD 2. The interface has the advantage BIadded of being DIRECTIONAL so allowing information to be read into your Coupé from almost ANY other computer. Uses standard BBC printer lead (see below). RRP £21.95 Order Code SPI Price £15.95

#### PRINTER LEAD

Top quality parallel printer lead (BBC Standard). 2 meters long. For use with DISCIPLE, PLUS D or SAM. Order Code PPL-01 Price £7.95

#### SAM Coupé SOFTWARE

#### DRAGON TILES

The thinking man's game. Always different, always taxing, the most addictive game so far written for SAM. Supplied on 3.5" disc. (tape soon) Order Code SCD-01 Price £6.95

#### SAM DEMO DISC #1

Utilities, demos, screens, a game, and lots more. A real bargain. Order Code SCD-02 Price £1.50

#### ORDERING

All prices include UK Postage and Packing. Overseas readers please add 10% to total order for extra postage. Please WRITE YOUR ORDER ON A PIECE OF PLAIN PAPER, and mark envelope <u>ORDER</u>.

Clearly state Order Code; Title; Quantity required; price & add any postage as above. Remember to quote your membership number or we can't send out your order. Payment in STERLING by Cheque (UK bank), P.O. Euro Cheques or Cash. Make cheques payable to FORMAT Publications. <u>Payment MUST accompany order</u>, do not send by different route.

Please allow 28 days for dispatch. Shortages or non-delivery should be reported within 14 days. FORMAT Publications will not be held liable for delays or non-delivery due to circumstances beyond its control.



At BetterBytes we LOVE computers & computing. That's why we've made it our business to write tep quality programs that are easy to use, have great graphics, & give powerful performance for Plus D & Disciple. Because our programs are specially written to get the most from your slace & drives, we load the way with inevalive software that's hard to beat.

We were the FiRST to bring a real diac drive environment to the Spectrum. We were the FIRST (& enly) to after an inovative & senuinely an useral DISC MANAGER System for Plus D & Disciple.

for Plus D & Disciple. We were flast to effer a commercial quality filing System, which will handle an unlimited amount of virtually ANY type of lafe, by staring data an disc, rather than in memory. FilEMASTER is used by Schools, Dectors, Dusinesses etc. & many Home Users & Collectors with Plus D or Disciple. FileMaster has lots of foatures which users find more and more useful as data mounts up over a period of time ...... Thats because when writing programs, we think ahend, about eventualities, what if a file grows too large for memory? What If the user forgets how the search flags, for example, are set up? What If ...?



Here at BetterBytes we think 'WHAT JE' a lot. This we believe, is one of the main keys to better programs, and its the users of our software who resp the benefits from all of our efforts. Our target is programing excellence. We aim far our programs to become ostatanding additions to your softwars collection. Experience has shown that BetterBytes programs hit the mark, and are NOT cast aside, hardly ever to be used again.



We believe our coftware is an investment which is repaid, time and time again over the years.... Thats because our programs have inovation, thought and many "WHAT IFS' built right into them.

Software of this special quality can't be written evernight. Betterbytes programs can take a long time to write... bocause we put so much late them.

We were FIRST to offer a real Word

We were FIRST to offer a real Word Processor re-written specially for Plue D & Disciple, and are still the ohly software house within the whole Spectrum range, to offer a large built in THESAURUS. Thate TWO FIRSTS for our popular program FASTWORD PLUS.



BetterBytes doat just write progs for customers to use ... we write them for customers to use and ENJOY. Our oftware is easy to operate, is very friendly with excellent graphics and has enjoyment built right in 1 Get added power and picasure from your Disc Drive/s.

We were the FIRST to bring a we were the rins to bring a program to help organise the liles on your discs. The budget priced DISC ORGANISER plays an essential part in any users collection, with routines that simplify and speed up file Maintenance on the Pive D/Disciple.

too good to miss If you LOVE using your Spectrum with Plus D/Disciple, then one of the best investments you can make is a BetterBytes software purchase.



Organies the content of your discs. Ideal Housekeeping Tool.Disc-Doctor with Sector Check/Repair. Recover. Fast load & much more. Value £5.

#### MASTE

Unilmited data storage.Fast Search & Sert. Tailor to sulf your needs... EAST TO USE. Pull-down Menus & Windows. Print opt. Only £8-95 ASTWORD •

A unique package. Wordprocesser + built-in Thesaurus ! Find related words. Check apelling/meaning etc. Needs Taswerd2 code. Only £9-95

#### C Ш

Diec copier and Toolkit. Minimises disc swapping. Multiple Load/Save Copy in ANY order.Disc/Sector/File chocks. Intelligent file recovery. Bad sector Lockout etc.Only£10-95

D H IF. Nore than 9 useful proge on 1 disc. Inc AUTOBOOT, a blisteringly fast Cat-Loader, worth the price of this disc alone. A real Treasure Trove of worth-white utility progens. £ 10-95

WHEN ORDERING Please give FULL details of Interface & Drives.



if you've read this Ad, you wont be surprised to learn, that, after months of work, we're still developing ideas for our latest creation i Thats because we want our first SAM title to be EXTRA special. We're building greater power, once of use and that special Betterbytes quality, right into the program. As you know it takes time to write something thats really good. Heres one program that is definitely worth waiting for !



**NEWCASTLE UPON TYNE NE3** 1UT · TEL: (091) 285 6185

2 PLUG TAGS \* FREE WITH EVERY PROGRAMI Plug klantification tage halp avoid appliance leads setting mixed up & give greater electrical safety Stocks of computer related titles are limited but others are available. State preferred ardered). Pot lock if title is not available. arcered). Pot luck if title is not evellable. \* Suttable for UK use only. YOU ALWAYS GET BETTER VALUE FROM BETTERBYTES